CBP and Trade Automated Interface Requirements

ACE Cargo Release

March 15, 2024

Version 36.1





ACE Cargo Release / SE

This chapter provides records pertaining to ACE Cargo Release (formerly known as Simplified Entry) processing.

Note to reader:

This document is not intended to be a stand-alone handbook to conducting business with U.S. Customs and Border Protection (CBP).

This CATAIR chapter provides direction on format and syntax for submitting the ACE Cargo Release (SE) transaction dataset, and for submitting a single dataset which satisfies the filing requirements for both Importer Security Filing (ISF) and Cargo Release. Information included regarding definitions, business rules and input parameters is present for the purpose of facilitating the implementation of various statutes, regulations, directives, and policy.

While primarily a technical document, this text is written with the presumption that the reader has some familiarity with applicable CBP laws, regulations, policies and procedures.

Be Advised:

A filer who transmits data or information through any electronic means to CBP certifies, by the act of transmitting such data or information, that the data or information transmitted is true and correct to the best of the filer's knowledge and belief. The filer also declares that all statements in an electronically transmitted entry, entry summary, invoice, claim, or other filing and all other information or data filed with the entry are true and correct to the best of the filer's

knowledge and belief, and that the filer will produce at once any data or information showing that the statements are not true and correct.



Table of Contents

Table of Changes: V19 – Forward	3
Transaction Processing	16
Input Record Usage Map for "A" Add and "R" Replace Actions	
"D" Action to Cancel a Cargo Release Transaction	. 23
"U" Action to Update Bill of Lading & Manifest information on a Cargo Release transaction	
Output Record Usage Map	
Unified Entry/ISF Filing	27
Importer Security Filing (SF) Input Record Usage Map	
Record Identifier SE10 (Input)	. 30
Record Identifier SE11 (Input)	. 36
Record Identifier SE13 (Input)	
Record Identifier SE15 (Input)	. 46
Record Identifier SE16 (Input)	. 54
Record Identifier SE17 (Input)	. 56
Record Identifier SE20 (Input)	. 57
Record Identifier SE30 (Input)	. 60
Record Identifier SE31 (Input)	. 64
Record Identifier SE35 (Input)	
Record Identifier SE36 (Input)	. 66
Record Identifier SE40 (Input)	. 67
Record Identifier SE41 (Input)	. 68
Record Identifier SE50 (Input)	. 70
Record Identifier SE51 (Input)	. 74
Record Identifier SE55 (Input)	. 75
Record Identifier SE56 (Input)	. 76
Record Identifier SE60 (Input)	. 77
Record Identifier SE61 (Input)	. 79
Record Identifier SF10 (Input)	. 80
Record Identifier SF25 (Input)	. 85
Record Identifier SF30 (Input)	. 86
Record Identifier SF31 (Input)	. 89
Record Identifier SF35 (Input)	.90

Customs and Trade Automated Interface Requirements

Record Identifier SF36 (Input)	9
Record Identifier SE90 (Output)	92
Appendix A (updated 10/8/2015)	93
Appendix B	94
Appendix C	95
Table of Changes: Version 1 through Version 18	97



Table of Changes: V19 – Forward

(*See "Table of Changes: Version 1 – Version 18" at the end of this document for changes made prior to Version 19)

Revision Number	Date of Change	Section(s) Affected	Brief Description of Change
36.1	March 15, 2024	• Input Records	Updated "U" Action Table • Added SE20 Record • Added EDA Reference Identifier Qualifer code to Note 1 Updated SE30 Record • Updated Note 1 paragraph pertaining to type 86 entries to indicated that Consignees are required at the header level Updated SE50 Record • Updated Note 1 paragraph pertaining to type 86 entries to indicated that Consignees are required at the header level Updated Note 1 paragraph pertaining to type 86 entries to indicated that Consignees are required at the header level
36	September 29, 202	• Input Records	Updated SE11 Record description for Immediate Delivery Added Note 8 and Note 9 for Immediate Delivery
*Clarification on POE changes from previous publication	June 14, 2023	• Input Records	 Updated SE10 Record Note 1 Updated uses for update action code. Added steps to change port code without canceling entry.

Customs and Trade Automated Interface Requirements

35	May 18, 2023	•	Input Records	Updated SE35 and SE36
			•	Records to make Country Sub
				Entity Code optional.
				Updated SE10 Record
				Updated Planned Port of Entry
				description and Note 7 to
				remove statement about not
				allowing POE updates with
				action code "U".
		•	Input Record Usage Map for "U" Action	Updated Input Record Usage Map for "U" Action
				Updated language in
				description regarding Port of
				Entry changes on Update
				transactions.
				Removed Note 2.

34	December 17, 2022 •	Input Records	Added SE31 Record for GBI
			Added SE51 Record for GBI
			Updated SE30 Record
			• Updated Note 1 to add the
			four new Global Business
			Identifier (GBI) Pilot
			Entity codes
			 Added Note 4 to address mandatory use of SE31
			Record when: (1) the SE
			transaction is a submission
			participating in the GBI
			Pilot; and, (2) one of six
			specified Entity Codes are declared in the SE30
			Record.
			Updated SE50 Record
			• Updated Note 1 to add the
			four new Global Business
			Identifier (GBI) Pilot
			Entity codes
			Added Note 4 to address mandatory was of SE51
			mandatory use of SE51 Record when: (1) the SE
			transaction is a submission
			participating in the GBI
			Pilot; and, (2) one of six
			specified Entity Codes are declared in the SE50
			Record.
			Record.
		Usage Map for "A" Add and	Updated Header Level Entity
		"R" Replace Actions	Grouping
			Inserted SE31 Record for Inserted SE31 Record for
			header level Entity GBI Identifier
			Identifici

	Updated Line Level Entity
	 Grouping Inserted SE51 Record for line level Entity GBI Identifier
Output Record Usage Map	Updated Header Level Entity Grouping
	Updated Header Level Entity Grouping to accommodate the additional 4 GBI Pilot Entities
	 Updated Entity GBI Identifier Error Grouping Loop Repeat count to account for up to 3 possible GBI Identifiers which could be inserted with an error in the Outbound SX message Added Entity GBI Identifier Error Grouping (for SE31 Record)
	Updated Line Level Entity Grouping
	 Updated Entity GBI Identifier Error Grouping Loop Repeat count to account for up to 3 possible GBI Identifiers which could be inserted with an error in the Outbound SX message Added Entity GBI Identifier Error Grouping (for SE51 Record)

Updated SE20 Record
Updated Note 1 for
Replacement FTZ Admission
Number format from 17AN to
19AN
Added Record Identifier SE10
Updated SE20 Record Updated Note 1 with correction to the Reference Identifier format for the CES Reference Identifier Qualifier code (Date in Production TBD)
 Updated SE20 Record Updated Note 1 with new Reference Identifier Qualifier code CES (Date in Production TBD)
Updated SE11 Record • Updated description of FTZ ID Updated Note 6 pertaining to FTZ ID
cessing ents to Be ents to Be version. The following sections were not changed. Transaction Processing Key Data Elements to Be Filed

27		 Transaction Processing Key Data Elements to Be Filed Input Records 	Updated SE10 Record: Removed Entry Type 24, Trade Fair Entry (only available for Non-ABI entries) from Note 2 Updated Transaction Processing: Updated text with information on Consignee for Entry Type 86 Updated Key Data Elements to Be Filed: Updated data element requirements for Entry Type 86 Updated SE30 Record:
			 Updated Notes 1 for Entry Type 86 Updated SE50 Record: Updated Notes 1 for Entry Type 86
26	June 2, 2020	• Input Records	 Updated SE10 Record: Entry Type 24, Trade Fair Entry moved to Note 2 instead of Note 5
25	May 29, 2020	Input Records	Updated SE10 Record: • Added Entry Type 24, Trade Fair Entry
24	March 19, 2020	• Input Records	 Updated SE60 Record: Updated Note 2 which now describes the format for inputting Chapter 99 and Chapter 1-97 HTS codes Note 3 was previously Note 2 which discusses Line Value being mandatory for Entry Type 86
Note: This version includes all changes from Draft version 21 through 22.2, with the exception of the SE12 record.	November 25, 2019	 Transaction Processing Key Data Elements to Be Filed Input Records 	Updated Transaction Processing: Updated text with information on Consignee and Seller for Entry Type 86 Updated Key Data Elements to Be Filed: Updated data element requirements for Entry Type 86 Updated SE10 Record: Updated Notes 12 and 13 for Entry Type 86 Updated SE15 Record:

	•	T	1
			 Updated Notes 7, 11, and 12 for Entry Type 86 Updated SE30 Record: Updated Notes 1 and 2 for Entry Type 86 Updated SE50 Record: Updated Notes 1 and 2 for Entry Type 86 Updated SE60 Record: Updated SE60 Record: Updated Note 2 for Entry Type 86
22.2	July 23, 2019	. I	Updated SE11 Record:
	July 25, 2013	• Input Records	 Removed language from Description of Immediate Delivery. This was changed from version 21 and will be updated at a future date Updated Note 5 from "For Future Use" to "TBD". This was changed from version 21 and will be updated at a future date Added SE12 Record: Added SE12 record for additional bond data
22.1	July 1, 2019	Input Records	Updated Transaction
			Processing: • Updated with reference to Consignee and Seller for Type 86 Updated Key Data Elements To Be Filed: • Importer of Record Number made Conditional • Buyer Name and Address made Conditional • Consignee Number made Conditional • Manufacturer/ • Supplier Name and Address made Conditional Updated SE10 Record: • Updated Planned Port of Entry Description • Split Shipment Release Code – removed Note

		11 reference Port of Unlading – removed Note 11 reference Updated Note 1 to include replacement actions Updated Note 7 to include rule for updating Planned Poof Entry on Update transaction Updated Note 11 to include exception fo entry type 06 Added Note 13 for entry type 86 Updated SE13 Record: Updated Contact Name and Contact Phone Description Updated Note 2 reference to Append A Updated SE15 Record: Added Note 12 in reference to entry ty 86 Updated SE30 Record: Updated SE30 Record: Updated Note 12 in reference to entry ty 86 Updated SE30 Record: Updated Note 12 in reference to entry ty 86 Updated SE30 Record: Updated SE30 Record: Updated SE30 Record: Updated Note 12 in reference to entry ty 86 Updated SE30 Record: Updated SE30 Record: Updated Note 1 with parties required for entry types 11 and 86 Updated Note 2 to reference entry type Updated SE35 Record: Removed Note 2 reference from Address Information Updated SE50 Record: Updated record description to includ Consignee Name an Address for low valus shipment for entry types 11 and 86
--	--	--

	1	Г	
			parties required for
			entry type 86
			• Updated Note 2 to
			reference entry type 86
22	March 20, 2019	Input Records	Updated SE10 Record:
			 Importer of Record
			Type made
			Conditional
			 Importer of Record
			made Conditional
			 Added entry type 86 to
			Note 7
			Added Note 12 for
			entry type 86
			Updated SE15 Record:
			Updated Quantity
			Description for entry
			type 86
			 Updated Note 7 with
			reference to entry type
			86
			Added Note 11 for
			entry type 86
			Updated SE30 Record:
			 Entity Identifier
			Qualifier made
			Conditional, updated
			description, and
			removed reference to
			Note 2
			 Entity Identifier made
			Conditional, updated
			description, and
			removed reference to
			Note 2
			Updated SE60 Record:
			• Updated Note 2 for
		*	entry type 86
21	December 6, 2018	Input Records	Future Use items are removed
			and are now in draft
			CATAIR.* Note: This was
			never published.

a. Table of Contents b. Transaction Processing b. Transaction Processing b. Transaction Processing b. Transaction Processing c. Input Record Usage Map for "A" Add and "R" Replace Actions d. "D" Action to Cancel a Cargo Release transaction d. "D" Action to Cancel a Cargo Release transaction d. "D" Action to Cancel a Cargo Release transaction d. "D" Action to Cancel a Cargo Release transaction e. Input Records Updated format of the Table of Contents. Cnll+Click to follow to specific section page link. Removed the first sentence of the second paragraph regarding use of the SE13 Under the section entitled Rules covered by this draft of the Cargo Release Implementation Guide removed the following rule as no longer necessary to list: "7. When the ACE Cargo Release (SE) transaction is used the corresponding entry summary must be filed in ACE." Renumbered the remaining listed rules. Formerly known as: Input Record Usage Map Added back Note 1. Added Note 2 Removed Note 3. Updated SE10 Record Descriptions: • Updated SE10 Record Descriptions: • Updated SE10 Record Descriptions: • Updated SE10 Record Descriptions:			1		
Removed the first sentence of the second paragraph regarding use of the SE13 Under the section entitled Rules covered by this draft of the Cargo Release Implementation Guide removed the following rule as no longer necessary to list: "7. When the ACE Cargo Release (SE) transaction is used the corresponding entry summary must be filed in ACE." c. Input Record Usage Map for "A" Add and "R" Replace Actions d. "D" Action to Cancel a Cargo Release transaction d. "D" Action to Cancel a Cargo Release transaction Formerly known as: Input Record Usage Map Added back Note 1. Added Note 2 Removed Note 3. Updated SE10 Record Descriptions: Updated the	20.1	August 7, 2017			of Contents. Cntl+Click to follow to specific section page
of the second paragraph regarding use of the SE13 Under the section entitled Rules covered by this draft of the Cargo Release Implementation Guide removed the following rule as no longer necessary to list: "7. When the ACE Cargo Release (SE) transaction is used the corresponding entry summary must be filed in ACE." c. Input Record Usage Map for "A" Add and "R" Replace Actions d. "D" Action to Cancel a Cargo Release transaction d. "D" Action to Cancel a Cargo Release transaction Formerly known as: Input Record Usage Map Added back Note 1. Added Note 2 Removed Note 3. Updated SE10 Record Descriptions: Updated the			υ.	Transaction Trocessing	D 1.1 C .
Rules covered by this draft of the Cargo Release Implementation Guide removed the following rule as no longer necessary to list: "7. When the ACE Cargo Release (SE) transaction is used the corresponding entry summary must be filed in ACE." c. Input Record Usage Map for "A" Add and "R" Replace Actions d. "D" Action to Cancel a Cargo Release transaction d. "D" Action to Cancel a Cargo Release transaction Tormerly known as: Input Record Usage Map Added back Note 1. Added Note 2 Removed Note 3. Updated SE10 Record Descriptions: Updated the					of the second paragraph
draft of the Cargo Release Implementation Guide removed the following rule as no longer necessary to list: "7. When the ACE Cargo Release (SE) transaction is used the corresponding entry summary must be filed in ACE." c. Input Record Usage Map for "A" Add and "R" Replace Actions d. "D" Action to Cancel a Cargo Release transaction d. "D" Action to Cancel a Cargo Release transaction Formerly known as: Input Record Usage Map Added back Note 1. Added Note 2 Removed Note 3. Updated SE10 Record Descriptions: Updated the					
Release Implementation Guide removed the following rule as no longer necessary to list: "7. When the ACE Cargo Release (SE) transaction is used the corresponding entry summary must be filed in ACE." Renumbered the remaining listed rules. Formerly known as: Input Record Usage Map Added back Note 1. Added Note 2 Removed Note 3. Updated SE10 Record Descriptions: Updated the					
C. Input Record Usage Map for "A" Add and "R" Replace Actions d. "D" Action to Cancel a Cargo Release transaction e. Input Records Guide removed the following rule as no longer necessary to list: "7. When the ACE Cargo Release (SE) transaction is used the corresponding entry summary must be filed in ACE." Renumbered the remaining listed rules. Formerly known as: Input Record Usage Map Added back Note 1. Added Note 2 Removed Note 3. Updated SE10 Record Descriptions: Updated the					
following rule as no longer necessary to list: "7. When the ACE Cargo Release (SE) transaction is used the corresponding entry summary must be filed in ACE." Replace Actions d. "D" Action to Cancel a Cargo Release transaction d. "D" Action to Cancel a Cargo Release transaction Formerly known as: Input Record Usage Map Added back Note 1. Added Note 2 Removed Note 3. Updated SE10 Record Descriptions: Updated the					Implementation
longer necessary to list: "7. When the ACE Cargo Release (SE) transaction is used the corresponding entry summary must be filed in ACE." C. Input Record Usage Map for "A" Add and "R" Replace Actions d. "D" Action to Cancel a Cargo Release transaction Cargo Release transaction Renumbered the remaining listed rules. Formerly known as: Input Record Usage Map Added back Note 1. Added Note 2 Removed Note 3. Updated SE10 Record Descriptions: Updated the					
c. Input Record Usage Map for "A" Add and "R" Replace Actions d. "D" Action to Cancel a Cargo Release transaction c. Input Record Usage Map for "A" Add and "R" Replace Actions d. "D" Action to Cancel a Cargo Release transaction Formerly known as: Input Record Usage Map Added back Note 1. Added Note 2 Removed Note 3. Updated SE10 Record Descriptions: • Updated the					
c. Input Record Usage Map for "A" Add and "R" Replace Actions d. "D" Action to Cancel a Cargo Release transaction e. Input Records Cargo Release (SE) transaction is used the corresponding entry summary must be filed in ACE." Renumbered the remaining listed rules. Formerly known as: Input Record Usage Map Added back Note 1. Added Note 2 Removed Note 3. Updated SE10 Record Descriptions: Updated the					
transaction is used the corresponding entry summary must be filed in ACE." c. Input Record Usage Map for "A" Add and "R" Replace Actions d. "D" Action to Cancel a Cargo Release transaction e. Input Records transaction is used the corresponding entry summary must be filed in ACE." Renumbered the remaining listed rules. Formerly known as: Input Record Usage Map Added back Note 1. Added Note 2 Removed Note 3. Updated SE10 Record Descriptions: • Updated the					
c. Input Record Usage Map for "A" Add and "R" Replace Actions d. "D" Action to Cancel a Cargo Release transaction e. Input Records Summary must be filed in ACE."					
c. Input Record Usage Map for "A" Add and "R" Replace Actions d. "D" Action to Cancel a Cargo Release transaction e. Input Records in ACE." Renumbered the remaining listed rules. Formerly known as: Input Record Usage Map Added back Note 1. Added Note 2 Removed Note 3. Updated SE10 Record Descriptions: Updated the					
c. Input Record Usage Map for "A" Add and "R" Replace Actions d. "D" Action to Cancel a Cargo Release transaction e. Input Records Renumbered the remaining listed rules. Formerly known as: Input Record Usage Map Added back Note 1. Added Note 2 Removed Note 3. Updated SE10 Record Descriptions: Updated the					
for "A" Add and "R" Replace Actions Renumbered the remaining listed rules. d. "D" Action to Cancel a Cargo Release transaction Formerly known as: Input Record Usage Map Added back Note 1. Added Note 2 Removed Note 3. Updated SE10 Record Descriptions: Updated the			C.	Innut Record Usage Man	In ACE.
Replace Actions remaining listed rules. d. "D" Action to Cancel a Cargo Release transaction Replace Actions remaining listed rules. Formerly known as: Input Record Usage Map Added back Note 1. Added Note 2 Removed Note 3. Updated SE10 Record Descriptions: Updated the					Renumbered the
d. "D" Action to Cancel a Cargo Release transaction Formerly known as: Input Record Usage Map Added back Note 1. Added Note 2 Removed Note 3. Updated SE10 Record Descriptions: Updated the					
Cargo Release transaction Added back Note 1. Added Note 2 Removed Note 3. Updated SE10 Record Descriptions: Updated the					rules.
Cargo Release transaction Added back Note 1. Added Note 2 Removed Note 3. Updated SE10 Record Descriptions: Updated the				"D" A stion to Correct o	Formerly known as:
e. Input Records Added Note 2 Removed Note 3. Updated SE10 Record Descriptions: Updated the			a.		
e. Input Records Updated SE10 Record Descriptions: Updated the					Added back Note 1.
e. Input Records Updated SE10 Record Descriptions: Updated the					
Updated SE10 Record Descriptions: Updated SE10 Record Descriptions:			A	Input Records	Removed Note 3.
Descriptions: • Updated the				input iccorus	
Descriptions: • Updated the					Updated SE10 Record
• Ûpdated the					
references made					• Úpdated the
					references made

Revision	D. COI		D : CD : d: CCI
Number	Date of Change	Section(s) Affected	Brief Description of Change
			Updated SE11 Record: Updated description for Originating Warehouse Entry Number from referencing ACS Appendix B to referring to ACE Appendix B. Removed the following sentence from the end of Note 1 with regard to reporting entities: "All the other parties are required to be reported using a name and address." Updated SE50 Record: Removed the following from the Header introductory text: "BY (Buyer), ST (Ship To Party)". Removed the following sentence from the end of Note 1 with regard to reporting entities: "All the other parties are required to be reported using a name and
20	June 8, 2017	a. Overall	address." Added Cover Page to this
PLEASE NOTE: Version 20 was not published	{Changes from Feb 17, 2017; to April 12, 2017; to May 25, 2017}	b. Table of Contents	document Created new Table Section and moved the bulk of historical records for Table of Changes.
externally to CBP.gov		c. Input Records Usage Map	Updated Input Records Usage Map: • Adjusted Name for SE13 Record • SE13 Record now marked as Mandatory • Line Level Entity Grouping now shows a maximum of 7 Loop Repeats.

Revision			
Number	Date of Change	Section(s) Affected	Brief Description of Change
		d. "D" (Cancel) Action Inpu	
		Usage Map	Usage Map updated and
			reformatted for consistency
		e. "U" (Update) Action Input	"U" (Update) Action Input
		Usage Map	Usage Map updated and
		e o D . Lu . M	reformatted for consistency
		f. Output Records Usage Map	Output Usage Map updated with column headers for
			consistency
		g. Input Records	Updated SE11 Record:
		g. Input Records	Data Element Name
			text for Entry Date
			Election Code has
			been updated to:
			"Entry Date Election
			Code *(for Future
			Use)"
			Description for Entry
			Date Election Code
			has been updated —
			While the transaction
			schema accepts and
			persists "P" and "A" as
			valid inputs, no code
			has been programed for
			<i>Immediate Delivery functionality.</i> This is
			now marked as being
			"for Future Use".
			• Note 5 of the SE11 has
			been updated to notate
			that it applies to Future
			Use.
			Updated SE13 Record:
			• Introductory text
			updated—
			SE13 is scheduled to
			be a Mandatory
			record for all SE filings sometime after
			August 1, 2017.
			Updated SE15 Record:
			• Description for Bill
			Type Indicator has
			been updated
			regarding use of M/H
			bills of lading, and
			those Modes of

Revision	Data of Charac	Section(s) Affected	Dui of Danasis dia sur COL
Number	Date of Change	Section(s) Affected	Brief Description of Change
Number	Date of Change	Section(s) Princeted	Transportation which require Bill Type "R" (Regular/Simple). • Description for Issuer Code of Bill of Lading Number has updated to add 'MOT 50: Mail' as a Mode of Transportation where this data element should be space filled. • Text of Note 8 has been updated with regard to Bill Type usage.
			 Text of Note 9 has been updated to instruct that the Quantity reported must be greater than zero. Text of Note 9 has been updated regarding Bill of Lading input for Modes of Transportation 32, 33, 34.
			 Updated SE16 Record: Updated text of Note 3 with "Report Quantity, for example, as '00000001' (padded
			with leading zeros)." Updated SE20 Record: • Appended Note 1 to include "PER" (Perishable) Reference Identifier Qualifier, & explanation/definition.
		h. Table of Changes (Archived)	 explanation/definition. Updated SE60 Record: Added Note 2 to indicate when reporting Line Value is mandatory. Added new Table Section at the end of this document to accommodate historical Table of Changes records.

Revision	Data of Change	Section(s) Affected	Priof Description of Change
Number 19	Date of Change	Section(s) Affected	Brief Description of Change Updated SE10 Record:
19	Feb 17, 2017	a. Input Records	
			• Port of Entry is
			required for Non-AMS bills
			• Updated Note 5 with Port of Entry
			information
			• Port of Unlading is
			required for MOT 50,
			60, and 70
			• Updated Note 2 to
			remove "For Future
			Use"
			• Updated Note 5 for
			Non-AMS
			• Updated Note 7 Port of
			Entry
			• Updated Note 11
			regarding MOT being
			required on entry type
			06 if Bill of Lading is provided
			Updated SE15 Record:
			• Removed text from
			header section
			regarding entry type 06
			• Updated Description
			section for Bill Type
			Indicator, Bill of
			Lading Number and
			Quantity with new
			reference for Note 10
			• Updated Note 3 for Bill
			of Lading and In-Bond
			requirements on entry
		7	types 06 & 22
			Updated SCAC Description for MOT
			Description for MOT
			32, 33, 34, and 60 • Undeted Note 9 for
			• Updated Note 9 for SCAC
			• Added Note 10
			regarding entry type 06
			L regarding entry type 00

ACE Cargo Release

This chapter contains sections pertaining to ACE Cargo Release (SE) transaction processing.

Transaction Processing

ACE Cargo Release processing in this submission will be available to importers and customs brokers acting on behalf of an importer. The transaction set identifier for this input set is SE, and the response from CBP will be in the SX output transaction set. The cargo release processing status from CBP will be in the SO output transaction set described in the SO chapter of the CATAIR.

After a "D" (Cancel) action has been accepted by CBP, the entry remains on file with a status of Cancelled. The entry number associated with the Cancelled entry cannot be reused.

An ACE Cargo Release can be associated with one or more Bills of Lading. With the exception of a single entry for a Split Shipment (i.e. cargo tendered to the carrier as a single shipment under a single bill of lading for carriage on a single conveyance, and subsequently split by the carrier for transport on multiple conveyances) all Bills of Lading must arrive at the U.S. Port of Unlading on a single conveyance.

One or more SE15 records may be used to report all the required Bill of Lading numbers. For Air mode of transportation:

- If an Express Carrier Tracking Number is used, then the AWB prefix must be reported along with the tracking number in the Bill of Lading Number data element.
- If a House Bill of Lading is issued for the cargo under a Master Bill of Lading, then two SE15 records must be used with the AWB Prefix and Master Bill of Lading number reported in the Bill of Lading Number data element of the first record, and the House Bill of Lading number reported in the Bill of Lading Number data element of the second record.
- If a Simple Bill of Lading number is used, then AWB prefix must be reported along with the Simple Bill of Lading number in the Bill of Lading Number data element.

There is one Importer of Record per ACE Cargo Release transaction, and this is reported in the SE10 record only; all other required parties can be reported at the header or line level. The SE30, SE35, and SE36 records are used to report a party at the header level; the SE50, SE55, and SE56 records are used to report a party at the line level. Consignee (CN) and Manufacturer (MF) are required at the line level (For type 86, Consignee and Seller only); however, if all line items have the same Consignee or Manufacturer (or Seller for type 86), then that party may be reported at the header level only and will be deemed to be associated to all line items. The remaining parties are required at the header level, though may be reported at the line item if that allows for more accurate reporting.

The Importer of Record and Consignee are reported using an identifier in an Importer of Record number format. Refer to the Notes to the SE30 and SE50 record sets for information about an exception for low value shipments (Entry Types 11 and 86) when the entity name and address may be reported for a Consignee. All the other parties are required to be reported using a name and address.

The Output transaction will always return the SE10 and SE15 records, as well as any record on which an error occurs. Each record that has an error will be followed by one or more SE90 error record describing the error. A final transaction-level SE90 record is returned at the end of the transaction indicating the overall acceptance or rejection of the transaction.

Rules covered by this draft of the Cargo Release Implementation Guide

- 1. Only Air, Ocean, Rail, Truck, Pipeline, Mail, Passenger, Auto, Pedestrian, and 'Road, other. Includes foot and animal-borne' modes of transportation;
- 2. Only Entry Types 01, 02, 03, 06, 07, 11, 12, 21, 22, 23, 52 and 86;
- 3. Only a continuous bond and an electronically-filed single transaction bond may be used to support the entry filing at this time;
- 4. The filing of entries on unassembled or disassembled entities will not be supported at this time.
- 5. If the Port of Entry is different from the Port of Unlading, and, the Port of Entry and Port of Unlading are not both part of the same local port cluster for cross-port processing, then no release will be issued unless an In-Bond is found to be associated with the bill of lading in the CBP system.
- 6. If an In-Bond number is provided in the entry submission, the Planned Port of Entry must also be provided.
- 7. Entries that require additional data for another government agency will not be accepted unless the specific PGA filing is one that CBP has announced it is supporting with the ACE Cargo Release (SE) transaction data set.
- 8. Use of CBP-created Encrypted Number [Format: -CCCCCCCCCC] for Consignee is not accommodated for the ACE Cargo Release (SE) transaction at this time.
- 9. In a Unified Entry/ISF filing, the Importer of Record for Entry purposes and the ISF Importer must be the same entity, with the same Importer of Record Number.
- 10. In a Unified Entry/ISF filing, the entry must be for the full manifested bill of lading quantity.
- 11. In a Unified Entry/ISF filing, the same bond must cover both the import entry/entry summary transaction and the Importer Security Filing transaction.

Key Data Elements To Be Filed

Data Element Name	Record Identifier	Requirement
Importer of Record Number	SE10 record	Conditional
Buyer Name and Address	SE30, SE35, and SE36 records; or SE50, SE55, and SE56 records	Conditional
Consignee Number	SE30 record or SE50 record	Conditional
Seller Name and Address	SE30, SE35, and SE36 records; or SE50, SE55, and SE56 records	Mandatory
Ship To Party Name and Address	SE30, SE35, and SE36 records; or SE50, SE55, and SE56 records	Optional
Consolidator Name and Address	SE30, SE35, and SE36 records; or SE50, SE55, and SE56 records	Optional
Container Stuffing Location Name and Address	SE30, SE35, and SE36 records; or SE50, SE55, and SE56 records	Optional
Manufacturer / Supplier Name and Address	SE30, SE35, and SE36 records; or SE50, SE55, and SE56 records	Conditional
HTS 10-digit number	SE60 record	Mandatory
Country of Origin	SE40 record	Mandatory
Bill of Lading / House Air Waybill Number	SE15 record	Mandatory
Bill of Lading issuer code	SE15 record	Conditional
Entry Number	SE10 record	Mandatory
Entry Type	SE10 record	Mandatory
Estimated Entry Value	SE10 record	Mandatory

Record Layout Key

This sub-section is copied from ACE CATAIR Appendix Q, dated July 10, 2013, and provides the record layout key for ACE ABI CATAIR chapters. It describes the columns of the record layout definitions contained in ACE ABI CATAIR chapters. Please note that this key is *different* from the record layout key for the ACS ABI CATAIR.

Data Element:

Contains the name of the reported data field.

Length:

Indicates the maximum, allowed length of the reported data element.

Class:

Defines the domain of values accepted for the data element. The class definition represents the accepted domain to be used in <u>all</u> filing scenarios. Class codes are as follows:

- S = Space ONLY.
- **A** = Alphabetic Data. Consists of characters A through Z (uppercase ONLY).
- N = Numeric Data Only. Consists of numerals 0 through 9.
- (S)N = Numeric Data Variation. May contain 'Numeric Data Only' or may consist of one or more spaces followed by numerals 0 through 9. Must consist of at least one right justified numeral. This variation of numeric class may be used for amounts, rates, and counts (where specified).
- **AN** = Alphanumeric Data. Consists of characters A through Z (uppercase ONLY), numerals 0 through 9, and space.
 - **D** = Known Date. Consists of numerals 0 through 9 (format MMDDYY).
 - **X** = Special Data. Consists of characters A through Z (uppercase ONLY), numerals 0 through 9, space, and any other character found on a standard keyboard. The following characters are accepted:

Generally, the numeric data class is reserved for a data element used as an integer. It may also include a data element used as a sequencer (e.g., a line number).

Generally, any identifier or code is classed as alphanumeric. Note that this would include an identifier or code that may be required to be reported as all numerals.

Position:

Indicates the beginning and ending position, respectively, of the reported data element within the 80-character record.

Designation:

Indicates the reporting requirement as follows:

- **M** = Mandatory. A value conforming to the listed class is required in all filing scenarios.
- C = Conditional. A value conforming to the listed class may or may not be required for a particular filing scenario. The usage notes will describe the specific cases in which the data element is required or not allowed to be reported.
- **O** = Optional. A value conforming to the listed class will be conditionally accepted if provided. An optional data element may be subject to validation, however.

Description:

Defines the data element and provides a further description of how it is to be reported. May include a list of acceptable values, an exception or further specification of the data class, and/or various rules regarding format, justification, and truncation.

Note:

Points to a further discussion regarding the reporting of the particular data element.

Additional Record Key Layout Rules

Unused fields, which are defined as numeric, should not be zero-filled. These fields should be space filled or data errors may result.

Data should not be placed in fields defined as filler. If data is present in filler fields, an error message may be system generated.

When transmitting data, all letters must be upper case. While some applications may not return specific error messages when detecting lower-case letters, CBP cannot guarantee the consistency of processing results for data transmitted in lower case.

All data elements are in fixed-length format. If all positions are not filled, the formatting rules are:

Code	Description
A	Left justify and Space fill.
AN	Left justify and Space fill.
N	Right justify and zero-fill.
\mathbf{X}	Left justify and Space fill.

Note: Unless otherwise specified, if there is no data to insert in a field, Space fill.

Input Record Usage Map for "A" Add and "R" Replace Actions

The following tables illustrate how the automated interface expects repeating groups to be structured within an input message.

Record ID	Name	Req. Des.	Max Use	L 00	Notes
	Block Control Grouping	M		1	
	Transaction Control Headers (A,B)	M		1	
	SE Header Grouping	M			
	SE Header	M	1		2
SE11	SE Additional Header	O	1		
SE13	Contact / Correction / Cancellation information	M	1		2
	Bill of Lading Grouping	С			
SE15	Bill of Lading information	M	3		
	Conveyance Grouping	С		99	
SE16	Conveyance information	M	1		
	Equipment Grouping	О		99	
SE17	Equipment information	M	1		
SE20	Reference information	С	99		
	Header Level Entity Grouping	С		12	
SE30	Entity Name and Type	M	1		
SE31	Entity GBI Identifier	С	3		3
SE35	Entity Street Address	С	3		
SE36	Entity City and Country	С	1		
	SE Line Grouping	С			
	Line Item	M	1		
SE41	FTZ Status & Unit Quantity Information	С	1		
	Line Level Entity Grouping	С		11	
SE50	Entity Name and Type	M	1		
SE51	Entity GBI Identifier	С	3		3
SE55	Entity Street Address	С	3		
SE56	Entity City and Country	С	1		
	Harmonized Tariff Schedule Grouping	M		8	
	Harmonized Tariff Schedule	M	1		
SE61	FTZ Privileged Foreign Status Add'l Detail	С	1		
	PGA Grouping	С			
OI		M	1		
PG01		M	1		
		~	1		
PG35		С	1		
	Transaction Control Trailers (Y,Z)	M		1	1

Designation: M = Reporting Mandatory; C = Reporting Conditional; O = Reporting Optional February 23, 2024 – Version 36.1 *ACE Cargo Release/SE* SE-22

Note 1

Transaction Control Headers and Trailers must conform to the requirements set out in the ACE CATAIR ABI Batch & Block Control Chapter.

Note 2

Both the SE10 and SE13 records are required for the submission of a Replace action "R" at all times.

Prior to any bill match on the transaction, and if there is no pending review by CBP, the filer should expect the Replace action to be automatically approved by the CBP system.

Under any of the following conditions, the filer should expect that the submission of the action code "R" to replace the cargo release transaction will automatically result in a Correction Request which must be manually adjudicated by an authorized CBP user:

- The transaction is pending a review by CBP, such as *Document Requested* and *Intensive* statuses.
- The shipment has arrived but the cargo release transaction has not been released.

Once the shipment has arrived *and* the cargo release transaction has been released, no additional EDI changes by the trade will be accepted using the "R" Replace action. The "U" Update can still be used to correct bill of lading and manifest data for up to 15 calendar days after cargo release.

"D" Action to Cancel a Cargo Release Transaction

Record ID	Name	Req. Des.	Max Use	Loop Repeat	Notes	
	Block Control Grouping	M		1	1	
	Transaction Control Headers (A,B)	M		1		
	SE Header Grouping	M		999		
SE10	SE Header	M	1		2	
SE13	Contact / Correction / Cancellation	M	1		2	
SE20	Reference information	С	99			
	Transaction Control Trailers (Y,Z)	M		1	1	

Designation: M = Reporting Mandatory; C = Reporting Conditional; O = Reporting Optional

Note 1

Transaction Control Headers and Trailers must conform to the requirements set out in the ACE CATAIR ABI Batch & Block Control Chapter

Note 2

Both the SE10 and SE13 records are required for the submission of a cancellation action "D" at all times.

Previous draft versions of this ACE Cargo Release (SE) Implementation Guide provided that only the SE10 record needed to be transmitted to request the cancellation of a Cargo Release transaction if the request was made prior to a bill match of any listed bills of lading on the transaction.

The SE13 record is now required for the submission of a cancellation action "D".

Prior to any bill match on the transaction, and if there is no pending review by CBP, the filer should expect the cancellation action to be automatically approved by the CBP system.

Under any of the following conditions, the filer should expect that the submission of the action code "D" to cancel the cargo release transaction will automatically result in a Cancellation Request which must be manually adjudicated by an authorized CBP user:

- The transaction is pending a review by CBP, such as *Document Requested* and *Intensive* statuses.
- There has been a bill match for at least one bill of lading listed on the cargo release transaction.
- The cargo release transaction has been released.

"U" Action to Update Bill of Lading & Manifest information on a Cargo Release transaction

The "U" Update can still be used to correct bill of lading, manifest, and port of entry data for up to 15 calendar days after cargo release.

Name	Req. Des.	Max Use	Loop Repeat	Notes				
Block Control Grouping	M		1					
Transaction Control Headers (A,B)	M		1					
SE Header Grouping	M		999					
SE Header	M	1		2				
SE Additional Header	0	1		3	3			
Contact / Correction / Cancellation information	M	1						
Bill of Lading Grouping	С		999					
Bill of Lading information	M	3						
Conveyance Grouping	С		99					
Conveyance information	M	1						
Equipment Grouping	0		99					
Equipment information	M	1						
Reference Information	C	99						
Transaction Control Trailers (Y,Z)	M		1]	ĺ			
	Block Control Grouping Transaction Control Headers (A,B) SE Header Grouping SE Header SE Additional Header Contact / Correction / Cancellation information Bill of Lading Grouping Bill of Lading information Conveyance Grouping Conveyance information Equipment Grouping Equipment information Reference Information	Name Des. Block Control Grouping M Transaction Control Headers (A,B) M SE Header Grouping M SE Header M SE Additional Header O Contact / Correction / Cancellation information M Bill of Lading Grouping C Bill of Lading information M Conveyance Grouping C Conveyance information M Equipment Grouping O Equipment information M Reference Information C	Name Des. Use Block Control Grouping M Transaction Control Headers (A,B) M SE Header Grouping M SE Header M SE Additional Header O Contact / Correction / Cancellation information M Bill of Lading Grouping C Bill of Lading information M Conveyance Grouping C Conveyance information M Equipment Grouping O Equipment information M Reference Information C	NameDes.UseRepeatBlock Control GroupingM1Transaction Control Headers (A,B)M1SE Header GroupingM999SE HeaderM1SE Additional HeaderO1Contact / Correction / Cancellation informationM1Bill of Lading GroupingC999Bill of Lading informationM3Conveyance GroupingC99Conveyance informationM1Equipment GroupingO99Equipment informationM1Reference InformationC99	NameDes.UseRepeatNotesBlock Control GroupingM11Transaction Control Headers (A,B)M11SE Header GroupingM999999SE HeaderM12SE Additional HeaderO13Contact / Correction / Cancellation informationM1Bill of Lading GroupingC999Bill of Lading informationM3Conveyance GroupingC99Conveyance informationM1Equipment GroupingO99Equipment informationM1Reference InformationC99	NameDes.UseRepeatNotesBlock Control GroupingM11Transaction Control Headers (A,B)M11SE Header GroupingM9991SE HeaderM12SE Additional HeaderO13Contact / Correction / Cancellation informationM1Bill of Lading GroupingC999Bill of Lading informationM3Conveyance GroupingC99Conveyance informationM1Equipment GroupingO99Equipment informationM1Reference InformationC99	NameDes.UseRepeatNotesBlock Control GroupingM11Transaction Control Headers (A,B)M11SE Header GroupingM99912SE Additional HeaderO132Contact / Correction / Cancellation informationM11Bill of Lading GroupingC999999Bill of Lading informationM31Conveyance GroupingC990Conveyance informationM11Equipment GroupingO990Equipment informationM11Reference InformationC990	NameDes.UseRepeatNotesBlock Control GroupingM11Transaction Control Headers (A,B)M11SE Header GroupingM9991SE HeaderM12SE Additional HeaderO13Contact / Correction / Cancellation informationM1Bill of Lading GroupingC999Bill of Lading informationM3Conveyance GroupingC99Conveyance informationM1Equipment GroupingO99Equipment informationM1Reference InformationC99

Designation: M = Reporting Mandatory; C = Reporting Conditional; O = Reporting Optional

Note 1

Transaction Control Headers and Trailers must conform to the requirements set out in the ACE CATAIR ABI Batch & Block Control Chapter

Note 2

The Location of Goods may be updated via the Update action.

Note 3

Both the SE10 and SE13 records are required for the submission of a cancellation action "D" at all times.

Output Record Usage Map

The following tables illustrate how the automated interface will structure repeating groups within an output response message.

Record ID	Name	Req. Des.	Max Use	Loop Repeat	Notes			
	Block Control Grouping	M		1				
	Transaction Control Headers (A,B)	M						
	SE Header Grouping	M		999				
	SE Header Error Grouping	M		1				
SE10	SE Header	M	1					
SE90	Error Record	C	9					
SE11	SE Additional Header	M	1					
SE90	Error Record	С	9					
	Contact / Correction / Cancellation Error Grouping	С		99				
SE13	Contact / Correction / Cancellation	M	1					
SE90	Error Record	C	9					
	Bill of Lading Grouping	С		999				
	Bill of Lading Error Grouping	С		3			ΠÌ	
SE15	Bill of Lading information	M	1					
SE90	Error Record	C	9					
	Conveyance Grouping	С		99				
	Conveyance Error Grouping	С		1			ĺ	
SE16	Conveyance information	M	1					
	Conveyance information	1V1	1				. ,	
SE90	Error Record	C	9					
SE90	Error Record Equipment Grouping	C		99				
	Error Record Equipment Grouping Equipment Error Grouping	C C C		99 1				
SE17	Error Record Equipment Grouping Equipment Error Grouping Equipment information	C C C	9	99				
SE17	Error Record Equipment Grouping Equipment Error Grouping	C C C	9	99 1				
SE17	Error Record Equipment Grouping Equipment Error Grouping Equipment information Error Record	C C C M C	9	1				
SE17 SE90	Error Record Equipment Grouping Equipment Error Grouping Equipment information Error Record Reference Error Grouping	C C M C C	1 9	99 1 99				
SE17 SE90 SE20	Error Record Equipment Grouping Equipment Error Grouping Equipment information Error Record Reference Error Grouping Reference information	C C M C C M	1 9	1				
SE17 SE90	Error Record Equipment Grouping Equipment Error Grouping Equipment information Error Record Reference Error Grouping	C C M C C	1 9	1				
SE17 SE90 SE20	Error Record Equipment Grouping Equipment Error Grouping Equipment information Error Record Reference Error Grouping Reference information	C C M C C	1 9	1				
SE17 SE90 SE20	Error Record Equipment Grouping Equipment Error Grouping Equipment information Error Record Reference Error Grouping Reference information Error Record Header Level Entity Grouping Entity Name and Type Error Grouping	C C M C C	1 9	99				
SE17 SE90 SE20	Error Record Equipment Grouping Equipment Error Grouping Equipment information Error Record Reference Error Grouping Reference information Error Record Header Level Entity Grouping Entity Name and Type Error Grouping Entity Name and Type	C C M C C C M	1 9 1 9	99				
SE17 SE90 SE20 SE90	Error Record Equipment Grouping Equipment Error Grouping Equipment information Error Record Reference Error Grouping Reference information Error Record Header Level Entity Grouping Entity Name and Type Error Grouping	C C M C C C C	1 9	99				
SE17 SE90 SE20 SE90	Error Record Equipment Grouping Equipment Error Grouping Equipment information Error Record Reference Error Grouping Reference information Error Record Header Level Entity Grouping Entity Name and Type Error Grouping Entity Name and Type	C C M C C C M	1 9 1 9	99				

Record ID	Name	Req. Des.	Max Use	Loop Repeat	Notes			
SE90	Error Record	С	9					
	Entity Street Address Error Grouping	С		3				
	Entity Street Address	M	1					
SE90	Error Record	C	9					
	Entity City and Country Error Grouping	С		1				
	Entity City and Country	M	1					
SE90	Error Record	C	9					
	Simplified Entry Line Grouping	С		999				
	Line Item Grouping	С		1				
	Line Number	M	1					
	Error Record	С	9					
	FTZ Status & Unit Quantity Information	C	1					
SE90	Error Record	C	9					
	Line Level Entity Grouping	С		99	D I			
	Entity Name and Type Error Grouping	С		1				
	Entity Name and Type	M	1					
SE90	Error Record	С	9				1 1	
	Entity Street Address Error Grouping	С		3				
	Entity Street Address	M	1					
SE90	Error Record	C	9					
	Entity City and Country Error Grouping	С		1				
	Entity City and Country	M	1					
SE90	Error Record	C	9					
	Harmonized Tariff Schedule Grouping	С		8				
	Harmonized Tariff Schedule Error Grouping	С		1				
	Harmonized Tariff Schedule	M	1					
	FTZ Privileged Foreign Status Add'l Detail	C	1					
SE90	Error Record	C	9					
	PGA Grouping	С		999				
OI		M	1					
PG01		M	1					
						_		_
PG35		С	1				Щ	
SE90	Transaction Disposition Record	M	1					
	Transaction Control Trailers (Y,Z)	M	1					

Designation: M = Reporting Mandatory; C = Reporting Conditional; O = Reporting Optional

Unified Entry/ISF Filing

An ISF-10 Importer Security Filing (ISF) can be included with an Entry submission by inserting the appropriate SF records immediately following the last Entry data record; i.e. the last SE60 record or the last Participating Government Agency (PG) record that is associated with the last SE60 record.

Importer Security Filing ISF-10 reporting information:

- 1. Manufacturer Name and Address
- 2. Seller Name and Address
- 3. Buyer Name and Address
- 4. Ship To Name and Address
- 5. Scheduled Container Stuffing Location
- 6. Consolidator Name and Address
- 7. Importer of Record*
- 8. Consignee Number

The following are required ISF data elements but are not reported in the SF10 to SF36 records because they will be extracted from the required Entry data for all entry types.

- 9. Country of Origin
- 10. Harmonized Tariff Schedule

In a Unified Entry/ISF filing, the Importer of Record for entry purposes (reported in the SE10 Record) and the ISF Importer (reported in the SF10 Record) <u>must</u> be the same entity, with the <u>same</u> Importer of Record Number.

*As part of the Unified Entry/ISF transaction processing, the CBP system will create an SF30 record with the business entity type IM (Importer of Record). The data for this record will be derived from the ISF Importer listed in the SF10 record.

The Consignee Number must be reported using an identifier in an Importer of Record number format.

To delete a previously accepted Importer Security Filing, only the SF10 record is required containing the ISF transaction number previously provided in the SN output transaction. The Mandatory/Conditional status indicated for all other records applies to "Add" or "Replace" actions only.

Response to an Importer Security Filing included with Entry data will be issued separately from the Entry Response. The output application for the ISF-10 filing is SN.

General Rules

Unused fields, which are defined as numeric, should not be zero-filled. These fields should be space filled or data errors may result.

Data should not be placed in fields defined as filler. If data is present in filler fields, an error message may be system generated.

When transmitting data, all letters must be upper case. While some applications may not return specific error messages when detecting lower-case letters, CBP cannot guarantee the consistency of processing results for data transmitted in lower case.

Data Elements

The data element descriptors are defined as:

Code Description

- **A** The data element is alphabetic only.
- **AN** The data element is alphanumeric only.
- C The data element is special characters.
- N The data element is numeric only.
- X The data element is alphanumeric or special characters.

All data elements are in fixed-length format. If all positions are not filled, the formatting rules are:

Code Description

A Left justify and Space fill. AN Left justify and Space fill. C Left justify and Space fill. N Right justify and zero-fill. X Left justify and Space fill.

Note: Unless otherwise specified, if there is no data to insert in a field, Space fill.

Importer Security Filing (SF) Input Record Usage Map

The following SF input records must be included within the B-Y block Control Records.

They are to be included *following* the last input record of the ACE Cargo Release (SE) (i.e. the last SE60 record or the last Participating Government Agency (PG) record that is associated with the last SE60 record).

Record ID	Description	Req. Des.	Max Use	Loop Repeat
	ISF Header Grouping	M		1
SF10	Provides ISF header information	M	1	
SF20	Provides reference data	C	999	
SF25	Provides container information	0	999	
	Entity Grouping	M		999
SF30	Identifies the type of commercial entity whose	M	1	
	identity is being reported			
SF31	Provides a secondary name for the commercial	0	1	
	entity reported in the associated SF30 record.			
SF35	Provides the street number, street name and	C	3	
	optional addressing information of the suite/floor			
	number and building name			
SF36	Provides geographical data pertaining to the city,	C	1	
	state/province, postal and country			
				1

Designation: M = Reporting Mandatory; C = Reporting Conditional; O = Reporting Optional

Record Identifier SE10 (Input)

This is a mandatory input record that provides data pertaining to the update action code, entry filer code, entry number, entry type, importer of record number, mode of transportation, bond type code, estimated total entry value, planned port of entry, split shipment release code, and port of unloading.

Record Identifier SE10 (Input)								
Data Element	Length/ Class	Position	Status	Description	Note			
Control Identifier	4AN	1-4	M	Must always equal SE10				
Update Action Code	1A	5	M	A code representing the update action.	1			
Entry Filer Code	3AN	6-8	M	A unique code assigned by CBP to all active entry document preparers. The Entry Filer Code occupies the first three positions of an entry number regardless of where the entry is filed. This code must be the same as the Entry Filer Code in the block control header record (Record Identifier B).				
Filler	2X	9-10	M	Space fill. Reserved filler for possible future expansion of Entry Filer Code and/or Entry Number.				
Entry Number	8AN	11-18	M	Unique identifying number assigned to the Entry by the Filer. For additional information on valid entry number formats, refer to Appendix E of the ACE CATAIR Chapters publication.				
Filler	1X	19	M	Space fill.				
Entry Type	2AN	20-21	M	A code representing the entry type. Valid entry type codes are listed in Appendix B of the ACE CATAIR Chapters publication.	2, 9, 10			
Importer of Record Type	3AN	22-24	С	The type of number being used to identify the importer of record.	3, 12			
Importer of Record	12X	25-36	С	Identification of the importer of record.	4, 12			
Mode of Transportation (MOT) Code	2AN	37-38	С	A code representing the mode of transportation. Valid mode of transportation codes are listed in Appendix B of the ACE CATAIR Chapters publication.	5, 11			
Bond Type Code	1N	39	M	A code representing the bond type.	6			
Estimated Entry Value	10N	40-49	M	The total entered value of the entry in whole US dollars.	13			

Record Identifier SE10 (Input)							
Data Element	Length/ Class	Position	Status	Description	Note		
Planned Port of Entry	5AN	50-54	С	Planned / scheduled port of entry in Schedule D code.	7		
				See Note 7 for explanation regarding input for this data element.			
				Planned Port of Entry is required for entries with Non-AMs bills			
Split Shipment Release Code	1AN	55	O	A code representing an option for releasing split shipments.	8		
Port of Unlading	5AN	56-60	С	Planned / scheduled port of unlading in Schedule D code. Port of Unlading is required for Mail (MOT 50), Passenger Hand Carried (MOT 60), and Fixed Transport Installation (MOT 70)			
Filler	20X	61-80	M	Space fill.			

Note 1

Valid Update Action Codes are:

Code Description

A Add

D Cancel

R Replace

U Update

Both the SE10 and SE13 records are required for the submission of a cancellation action "D" and replacement action "R" at all times.

If the update action code is D, and a bill match has occurred, the transaction is processed as a Cancellation Request that requires approval by CBP. For a Cancellation Request, the SE10 and SE13 records are mandatory, and the SE20 record is conditional. After a Cancellation Request has been accepted by CBP, the entry remains on file with a status of Cancelled. The entry number associated with the Cancelled entry cannot be reused.

A submission with an update action of R will not be accepted if the bill of lading has arrived and the entry has been issued a release.

If the update action code is U, the only records that can be reported are SE10, SE11, SE15, SE16, SE17, and SE20. The U update action code is used to replace the Port of Entry, Bill of Lading information, and to report specific transportation information.

Steps to change Port Code without canceling entry:

- 1. Transmit the Entry Summary (AE) application data with "D" (Delete) action if summary is on file. Summary must be in Trade Control.
- 2. After Entry Summary (AE) delete is accepted,
 - 1. Prior to arrival submit either a Cargo Release (SE) transaction with the "U" (Update) or "R" (Replace) action to request a Port of Entry change.
 - 2. After arrival and release submit a Cargo Release (SE) transaction with the "U" (Update) action to request a Port of Entry change.
- 3. After Cargo Release (SE) is accepted, retransmit the Entry Summary (AE) application with correct port code without certifying for ACE Cargo Release.

It is important that each step has an error free response from ACE before initiating the next step. Failure to transmit the data in order may result in a Port of Entry mismatch between the Cargo Release and Entry Summary data.

Note 2

Only the below Entry Type codes are valid for use at this time:

Code Description 1 Consumption – Free and Dutiable 2 Consumption - Quota/Visa 3 Consumption - Antidumping/Countervailing Duty 6 Consumption - Foreign Trade Zone (FTZ) 7 Consumption - Antidumping/Countervailing Duty & Quota/Visa Combination 11 Informal – Free and Dutiable 12 Informal - Quota/Visa (other than textiles) 21 Warehouse 22 Re-Warehouse 23 Temporary Importation Bond (TIB) 52

Government Dutiable

86 Section **321**

Note 3

The qualifiers for Importer of Record Type (left justified) are:

Code	Description
EI	Employer Identification Number (IRS#)
ANI	CBP-assigned Number
34	Social Security Number



Valid formats for the Importer of Record Number are:

NN-NNNNNNXX	Internal Revenue Service (IRS) Number
YYDDPP-NNNNN	CBP Assigned Number

NNN-NN-NNNN Social Security Number

In these codes, N = number, X = alphanumeric, YY = the last two digits of the calendar year when the number is assigned, DDPP = the district/port code where the number is assigned.

Note 5

Valid Mode of Transportation Codes are:

Code	Description
10	Vessel, Non-container
11	Vessel, Container
12	Border Water-borne (only Mexico and Canada)
20	Rail, Non-container
21	Rail, Container
30	Truck, Non-container
31	Truck, Container
32	Auto
33	Pedestrian
34	Road, other. Includes foot and animal-borne.
40	Air, Non-container
41	Air, Container
50	Mail
60	Passenger, Hand Carried
70	Fixed Transport Installations. Includes pipeline and powerhouse.

Note 6

Valid Bond Type Codes are:

Code	Description
0	No bond required
8	Continuous bond
9	Single transaction bond

If bond type is 9, it is mandatory to report the following Reference Identifier Codes in SE20 records:

```
V1 Surety Code
AMT Bond amount
```

If the Planned Port of Entry is left blank (i.e. Space Filled), then the filer is making <u>an affirmative election</u> to have the Planned Port of Entry derived from the U.S. Port of Unlading of the Bill of Lading listed in the SE15 record.

In the case where the Planned Port of Entry is left blank (i.e. Space Filled) and an In-Bond is posted against the Bill of Lading, the Planned Port of Entry will be derived from the Port of In-Bond Destination of the involved In-Bond.

If the associated In-Bond has been reported as Arrived in a Port (aka *Port C*) other than the Port of In-Bond Destination listed with the creation of the In-Bond, the CBP system recognizes '*Port C*' as the current location of the cargo. In the scenario where the Planned Port of Entry is left blank (i.e. Space Filled), the Planned Port of Entry will be derived from '*Port C*'. If a Planned Port of Entry is declared on the Cargo Release submission then the declared Planned Port of Entry will be compared to '*Port C*' for purposes of authorizing CBP release of the transaction.

The Planned Port of Entry <u>must</u> be provided if any of the following conditions apply:

- An In-Bond number is reported in the entry filing
- PGA data is included in the entry filing
- Entry types 02, 06, 07, 12, 21, 22, 23, 86
- Cancel Transactions
- Non-AMS bills

Note 8

Valid Split Shipment Release Codes are:

Code Description

- 1 Hold All Release Entry when all cargo qualifies for release.
- 2 Request Special Permit to release cargo incrementally under Immediate Delivery procedures. Entry date will be set to when the first portion of the split shipment is released.

Note 9

When the Entry type is 21 or 22, the FIRMS Code of the CBP Bonded Warehouse that the Importer is applying to enter the cargo into must be reported in the SE11 Record, Position 65-68. The FIRMS Code must be a facility type 04 (Bonded Warehouse), be located in the Port of Entry (or in the recognized local port cluster for cross-port processing) of the Cargo Release transaction, and must be in an Active status in the CBP system.

<u>Note 10</u>

When the Entry type is 22, the originating warehouse entry number that the merchandise is coming from must be reported in the SE11 Record, Position 69-79.

Note 11

MOT is required on all Entry Types except for type 06. MOT is required on Entry Type 06 if Bill of Lading is provided.

Note 12

Notes 3 and 4 do not apply for type 86 unless PGA data is included in the entry filing or otherwise required by a PGA.

Note 13

Entry value cannot exceed \$800 for type 86 entries or \$2500 for type 11 entries.

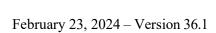
Record Identifier SE11 (Input)

This is a conditional input record that provides additional data according to the specific entry needs.

Record Identifier Si	Record Identifier SE11 (Input)						
Data Element	Length/	Position	Status	Description	Note		
	Class						
Control Identifier	4AN	1-4	M	Must always equal SE11.			
Entry Date Election Code	1X	5	С	A code representing the source of the Elected Entry Date. Valid codes are: W = Weekly Entry (Entry type 06, only) Code "W" is only reported on an entry type 06 when the transaction is being used to submit a Weekly Entry.			

Customs and Trade Automated Interface Requirements

			•		
Elected Entry Date	6N	6-11	С	Enter a numeric date in MMDDYY (month, day, year) format.	1
				The date submitted in this field will be used as the Date of Entry for Entry Summary and duty calculation purposes.	
				For entry type 06, and an Entry Date Election Code = "W" (Weekly Entry), this represents the date of the first day of the Zone Week.	
Location of Goods (FIRMS)	4AN	12-15	С	FIRMS code of the location where the cargo is currently stored.	4



Record Identifier S	Record Identifier SE11 (Input)					
Data Element	Length/ Class	Position	Status	Description	Note	
Elected Exam Site (FIRMS)	Class 4AN	16-19	O	Filer's preferred Centralized Examination Station (CES) location. For use when CBP determines that a required Intensive Examination is to be conducted at a Centralized Examination Station (CES). As per CD 3550-29, if there is more than one CES in the port of entry, the broker/filer specifies which CES location they wish used for the examination. If there is only one CES in the port of entry, no FIRMS Code needs to be submitted for this data element.		
Conveyance Name or FTZ ID*	20X	20-39	С	This data element should be Space Filled if no FIRMS Code is being submitted. Name of the Conveyance. Legacy 7 Character Zone ID FTZ ID = 3 numeric	6	
[Note: This is not the same format that is used on the e214 FTZ Admission.]				Sub zone/GP ID = 2 alpha-numeric Site ID = 2 alpha-numeric Updated ACE 9 Character Zone ID FTZ ID = 3 numeric Sub zone/GP ID = 3 alpha-numeric Site ID = 3 alpha-numeric For entry type 06, list the Foreign Trade ZoneID. The data must be submitted in the format specified in Note 6*. *NOTE: Please refer to Note 6 below for proper format of the FTZ ID.		
Voyage/Flight/Trip	5X	40-44	С	The voyage/flight/trip number of the	7	
Manifest Number General Order (G.O.) Number	20AN	45-64	О	importing carrier. The G.O. Number if the cargo has been placed in General Order.		

Customs and Trade Automated Interface Requirements

CBP Bonded Warehouse (FIRMS)	4AN	65-68	С	FIRMS code of the CBP Bonded Warehouse where cargo is to be entered. (Entry Types 21 and 22 only)	2
Originating Warehouse Entry Filer Code	3AN	69-71	С	Filer Code of the originating warehouse entry that the merchandise is coming from. The Originating entry listed must be entry type 21 or 22 only. The Entry Filer Code occupies the first three positions of an entry number.	3



Record Identifier S	SE11 (Input	t)			
Data Element	Length/ Class	Position	Status	Description	Note
Originating Warehouse Entry Number	8AN	72-79	С	Originating warehouse entry number that the merchandise is coming from. The Originating entry listed must be entry type 21 or 22 only.	3
				Unique identifying number assigned to the Entry by the Filer. For additional information on valid entry number formats, refer to Appendix B of the ACE CATAIR Chapters publication.	
Immediate Delivery Indicator	1X	80	С	Indicator used to specify that the filer is requesting immediate delivery on an entry. If 'Y' is submitted = Yes If 'N' is submitted = No If blank = No	8, 9
				Totalik To	

An entry date must be provided if 'W' is selected for Entry Date Election Code. The date submitted in this field will be used as the Date of Entry for Entry Summary and duty calculation purposes.

The elected entry date may be the current date or a future date. If a future date is used, the date must be within 7 calendar days of the transaction filing date. Note: The zone week is a Zone Operator selected 7 calendar day period.

Note 2

Mandatory when the Entry type is 21 or 22. This identifies the FIRMS Code of the CBP Bonded Warehouse that the Importer is applying to enter the cargo into. The FIRMS Code must be a facility type 04 (Bonded Warehouse), be located in the Port of Entry (or in the recognized local port cluster for cross-port processing) of the Cargo Release transaction, and must be in an Active status in the CBP system.

Mandatory when the Entry type is 22. This identifies the originating warehouse entry number that the merchandise is coming from. The Import Date on the *original* warehouse entry (type 21) [which introduced the merchandise into a customs bonded warehouse] cannot be greater than 5 years ago.

Note 4

When the Entry type is 06, the FIRMS code of the FTZ site must be entered. If the local Port Director, or his designee, has approved the use of a single FIRMS code for filing electronic FTZ Admissions (aka e214) for a subzone with multiple authorized sites (each with a unique assigned FIRMS code) which are all covered under a single activity type FTZ bond and under a single inventory control and record keeping system, this single FIRMS code *may* also be declared as the Locations of Goods in the SE11 record.

If the SE11 Record is included in the submission of an ACE Cargo Release (SE) with Action Code "U" (Update), the Location of Goods data element can be updated as well.

Note 5 (TBD)

Note 6

When the Entry type is 06, enter the characters "FTZ" followed by the FTZ project number [3 numeric]; Subzone number or General Purpose Zone Acreage Site number) [Legacy format: 2 alphanumeric; Updated ACE format: 3 alphanumeric]; Subzone Site number [Legacy format: 2 alphanumeric; Updated ACE format: 3 alphanumeric] (as applicable), in one of the following format(s), including any needed leading zeros:

Legacy 7 Character Zone ID:

FTZ0260A01 FTZ 26, Subzone A, Subzone Site 01

FTZ02610 FTZ 26, General Purpose Zone Acreage Site 10 FTZ026T2 FTZ 26, General Purpose Zone Acreage Site T2

<u>Updated ACE 9 Character Zone ID:</u>

FTZ02600A001 FTZ 26, Subzone A, Subzone Site 01

FTZ0260100B7 FTZ 26, General Purpose Zone Acreage Site 10 FTZ0260T20B7 FTZ 26, General Purpose Zone Acreage Site T2

Note 7

This element is not used for entry type 06 FTZ.

CBP regulation 19 CFR 143.34 states that to file immediate delivery or entry electronically, the filer will submit certified immediate delivery or entry data electronically through ABI. Data will be validated and, if found error-free, will be accepted. If it is determined through selectivity criteria and review of data that documentation is not required to be physically submitted in paper form, merchandise will be released and Customs will electronically notify the filer.

The ID procedure is different from the more conventional, regular 'Entry Release' procedure where the cargo's Release Date, when known/determined by CBP, becomes the Entry Date on the Entry Summary. Note that if the ID procedure is not being requested, then the regular 'Entry Release' procedure is, by default, in effect. The Estimated Entry Date will continue to be recognized and conditionally used to determine duty rates if the release of cargo has not yet occurred.

Note 9

The ID procedure must be explicitly requested at Entry filing time (in the SE transaction; where SE11-Record 'Immediate Delivery Indicator' = 'Y') and can only be activated with a strict two-step Entry/Entry Summary filing order: Entry SE transaction filing/acceptance first followed by the Entry Summary AE transaction filing/acceptance. The ID procedure request cannot be made on a 'certified for cargo release' Entry Summary (i.e., the one-step filing).

For an ID procedure request to be accepted on an Entry (i.e., the SE transaction), the Entry must have a valid bond and the request must be made prior to release of goods.

The ID procedure is not allowed on Warehouse entry types.

If the ID procedure is requested on an SE transaction, once release has occurred or the Entry Summary is on file, the procedure request cannot be removed.

Record Identifier SE13 (Input)

This is a **mandatory** input record that provides Filer contact information for the cargo release transaction submission. When the submission is a cancellation requests, the filer must also provide a Reason Code

Record Identifier S.	Record Identifier SE13 (Input)					
Data Element	Length/ Class	Position	Status	Description	Note	
Control Identifier	4AN	1-4	M	Must always equal SE13.		
Contact Name	40AN	5-44	M	Contact Name for the entry filing		
Contact Phone	15AN	45-59	M	Phone Number for the entry filing		
Reason Code	2A	60-61	С	Reason code for Cancellation request. Space fill for Correction requests.	1	
Multiple Cargo Dispositions Indicator	1N	62	0	Use 1 to indicate that multiple cargo dispositions exist in addition to the reason code provided for the entry in the cancellation request. Space fill for Correction requests.		
DIS indicator	1N	63	O	Use 1 to indicate a Document Image System (DIS) submission has been made in support of the correction or cancellation request	2	
Split Shipment indicator	1N	64	0	Use 1 to indicate that the SE is associated with a split shipment	3	
Filler	16X	65-80	M	Space fill.		

Note 1

Valid Cancellation request reason codes are:

Code Description

- 1 Clerical error
- 2 Entry replaced by CBPF 7512 (replacement in-bond number required)
- 3 Merchandise cleared under another entry (replacement entry number required)
- 4 Entry replaced by FTZ Admission (replacement FTZ Admission Number required)
- 5 Merchandise cleared under informal entry
- **6** Merchandise seized
- 7 Merchandise destroyed
- 8 Non-arrival
- 9 Shipment refused by importer
- 10 Shipment not authorized for import

- System errorNo Foreign s
- No Foreign status goods removed from FTZ [Used only for Entry Type 06]



For Reason Code **02**, an In-bond Number that is on file with CBP must be provided in the SE20 record; for reason code **03**, the replacement Entry Number that is on file with CBP must be provided in the SE20 record; for reason code **04**, the replacement FTZ Admission Number that is on file with CBP must be provided in the SE20 record.

Reason Code 12, is to be submitted only for Entry Type 06 FTZ. This code may also be submitted when the Entry Type 06 Cargo Release transaction is used as a Weekly Entry. The submission of this reason code indicates that no Foreign [zone] status merchandise has been, or will be, entered into the U.S. Commerce using the Cargo Release transaction which the filer is requesting be cancelled.

Note 2

The use of the DIS indicator denotes to CBP that the filer has submitted an electronic file or files in support of the correction or cancellation request. When the DIS indicator is reported in the SE13 record, the SE20 record is required with the Reference Identifier Qualifier code "DIS" (Filer-Defined DIS Reference Number). This is a filer-assigned reference number to identify the DIS submission. This reference number should be unique for the associated entry number and should not be repeated for other DIS submissions for the same entry number, including for the entry summary and other post summary submissions.

The DIS submission related to the correction / cancellation request:

- should be transmitted *in advance of* the submission of the correction / cancellation request
- should include the Filer-assigned [DIS] Reference number which links it to the specific correction / cancellation request.

For instructions on submitting electronic files to CBP via DIS, see the DIS Implementation Guide of the ACE ABI CATAIR link in Appendix A.

Note 3

Use 1 to indicate that the ACE Cargo Release (SE) is associated with a split shipment, which is a factor in adjudicating the Cancellation Request.

Record Identifier SE15 (Input)

This is a conditional input record that provides data pertaining to the issuer of a bill of lading number and bill of lading quantity to be entered. Additional SE15 Records are used to report multiple bill of lading/air waybill data.

Record Identifier S.	E15 (Input	t)			
Data Element	Length/ Class	Position	Status	Description	Note
Control Identifier	4AN	1-4	M	Must always equal SE15.	
Bill Type Indicator	1A	5	M	Code identifying the type of Bill of Lading Number. Valid codes are:	3,7,8, 9, 10, 11
				$\mathbf{R} = \text{Regular} / \text{Simple Bill of Lading};$	
				• Use 'R' for Mode Rail (MOT 20, 21)	
			•	• Use 'R' for Mode Truck (MOT 30, 31) [aka Shipment Control Number]	
				Use 'R' for Mode Pipeline (MOT 70)	
				 Use 'R' for Mode Passenger, Hand Carried (MOT 60) 	
				Use 'R' for Mode Mail, (MOT 50)	
				• Use 'R' for Modes 32, 33, 34	
				· Automobile (MOT 32)	
				· Pedestrian (MOT 33)	
				• Road, other. Includes Foot and Animal Borne (MOT 34)	
				M = Master Bill of Lading; (Not currently valid for all modes)	
			Þ	 H = House Bill of Lading; (Not currently valid for all modes) T = Express Carrier Tracking Number (air only) I = In-bond number 	
				See Note 3 regarding entry type 22. See Note 9 regarding MOT 60. See Note 10 regarding entry type 06. See Note 11 regarding entry type 86.	

Record Identifier S.	E15 (Input	<i>t)</i>			
Data Element	Length/ Class	Position	Status	Description	Note
Issuer Code of Bill of Lading Number	4AN	6-9	С	A code representing the issuer of the bill of lading.	10
				Space fill for:	
				In-BondAir Shipments (MOT 40, 41)	
				All Simplifients (MOT 40, 41)Auto (MOT 32), Pedestrian	
				(MOT 33), Road/Other (MOT	
				34), Passenger, Mail (MOT 50), Hand Carried (MOT 60)	
				Use of "UNKN" as a carrier code is <u>not</u> permitted.	
Bill of Lading	50X	10-59	M	The bill of lading number as listed on the	1,3,4,
Number				manifest; or, In-Bond number. If the	9,10, 12
				number is less than 50 positions, it is left justified. Do not include spaces, hyphens,	12
				slashes or other special characters.	
				Include the AWB prefix for Air	
				shipments for Master / Simple Bill of Lading and Tracking Numbers.	
				See Note 3 regarding entry type 22. See Note 9 regarding MOT 60.	
				See Note 10 regarding entry type 06.	
				See Note 12 regarding entry type 86.	
Quantity	8N	60-67	С	Enter the quantity associated with the bill of lading number being reported. It is the smallest exterior packaging unit.	2,3,9, 10, 11
				See Note 3 regarding entry type 22.	
				See Note 9 regarding MOT 60.	
				See Note 10 regarding entry type 06.	
E.11	5V	(0.72	3.4	See Note 11 regarding entry type 86.	
Filler Non-AMS indicator	5X 1X	68-72 73	M M	Space fill. Default value is 'N'.	5, 6
The first march of	171	, , ,	171		,,,
				Enter 'Y' to represent that the bill of	
*				lading will not be manifested via EDI with a CBP automated manifest system.	
				See Note 5 below for specific instances	
				when a 'Y' must be declared.	
				When 'Y' is declared in this field, use of the SE16 record is mandatory.	
		74-80		Space fill.	

To report Bill of Lading Numbers for **Air** shipments:

- Master Bill of Lading / House Bill of Lading Use an SE15 record with Bill Type Indicator 'M' to report the Master Bill of lading Number (including the AWB prefix) followed by another SE15 with Bill Type Indicator 'H' and the House Bill of Lading Number.
- Simple Bill of Lading Use a single SE15 record with Bill Type Indicator 'R' to report the Simple Bill of Lading Number (including the AWB prefix).
- Express Carrier Tracking Number Use a single SE15 record with Bill Type Indicator 'T' to report the Tracking Number (including the AWB prefix).
- In-bond Number Use an SE15 record with Bill Type Indicator 'I' to report the In-bond Number. This record should:
 - o not contain a Quantity, as it is only reported at the Bill Level; and,
 - o be followed by another SE15 with Simple Bill of Lading; or,
 - be followed by pair of SE15 records: the first SE15 record with Bill Type Indicator 'M' and the Master Bill of Lading Number (including the AWB prefix), and second SE15 record with Bill Type Indicator 'H' and the House Bill of Lading Number.

Reminder: Bill quantity is entered at the most detailed (i.e. lowest) level of the bill.

To report Bill of Lading Numbers for **Ocean** shipments:

- Master Bill of Lading / House Bill of Lading Use an SE15 record with Bill Type Indicator 'M' to report the Master Bill of lading Number followed by another SE15 with Bill Type Indicator 'H' and the House Bill of Lading Number.
- Simple Bill of Lading Use a single SE15 record with Bill Type Indicator 'R' to report the Simple Bill of Lading Number.
- In-bond Number Use an SE15 record with Bill Type Indicator 'I' to report the In-bond Number. This record should:
 - o not contain a Quantity, as it is only reported at the Bill Level; and,
 - o be followed by another SE15 with Simple Bill of Lading; or,
 - be followed by pair of SE15 records: the first SE15 record with Bill Type Indicator 'M' and the Master Bill of Lading Number, and second SE15 record with Bill Type Indicator 'H' and the House Bill of Lading Number.

Reminder: Bill quantity is entered at the most detailed level of the bill.

To report Bill of Lading Numbers for **Rail** shipments:

- Simple Bill of Lading Use a single SE15 record with Bill Type Indicator 'R' and the Simple Bill of Lading Number.
- In-bond Number Use an SE15 record with Bill Type Indicator 'I' to report the In-bond Number. This record should:
 - o not contain a Quantity, as it is only reported at the Bill Level; and,
 - o be followed by another SE15 with Simple Bill of Lading.

To report Bill of Lading Numbers for **Truck** shipments:

- Simple Bill of Lading (aka Shipment Control Number) Use a single SE15 record with Bill Type Indicator 'R' and the Simple Bill of Lading Number.
- In-bond Number Use an SE15 record with Bill Type Indicator 'I' to report the In-bond Number. This record should:
 - o not contain a Quantity, as it is only reported at the Bill Level; and,
 - o be followed by another SE15 with Simple Bill of Lading.

Valid formats for In-bond Number are:

NNNNNNNN CBP assigned IT number

NNNNNNNNN Air Waybill number *(leading NNN = airline prefix code)

XXXNNNNNNN "Paperless" Master In-Bond format

Note 2

If a data value *is* reported for *Quantity* (Pos 60-67) in the ACE Cargo Release (SE), that value will be used as the entered and released quantity for the bill. If a data value for *Quantity* is <u>not</u> reported in the ACE Cargo Release (SE), the full manifested bill quantity will be used as the entered and released quantity. In the case of a split shipment, release will be issued to the carrier under either the Hold All or Incremental Release under Immediate Delivery procedures.

In the case where the Cargo Release is being filed for a quantity which is *less* than the full manifested bill of lading quantity, the data element *Quantity* <u>must</u> be submitted and the value reported must be greater than zero.

Do not provide quantity on SE15 record if SE16 record is present, except as specified in Note 3 and Note 9.

Note 3

Bill of Lading is not required for entry type 22, Re-Warehouse.

If the originating Warehouse entry (type 21) or Re-Warehouse entry is in another port of entry so that the merchandise is transported under an In-Bond, then both In-Bond Number and Bill Number should be reported.

If the mode of transportation code in the SE10 record is Pipeline (70), the pipeline carrier's SCAC code should be entered here.

If the mode of transportation code in the SE10 record is Pipeline (70), there must be a bill of lading reported, and that bill of lading must have a prefix consisting of the carrier's prefix.

If this is an In-Bond movement originating from one of the following, the originating bonded facility's FIRMS Code may have been set up as a Carrier Code in the CBP system and may have been used on the In-Bond as the SCAC of the 'non-import-manifest' bill of lading. This is acceptable:

General Order Warehouse Customs Bonded Warehouse Foreign Trade Zone Seizure

Note 5

Non-AMS Indicator – This is a mandatory field. The default value is 'N', meaning the bill of lading in the SE15 record is, yes, expected to be manifested electronically with CBP and the bill is expected to be matched to the tables in CBP's automated manifest systems.

Enter 'Y' to represent that the bill of lading will not be manifested electronically with CBP.

In all instances, if the Bill Type Indicator in the SE15 is "I", set this field to 'N'.

If the Entry Type Code in the SE10 record is 22 Re-Warehouse, and the Bill Type Indicator in the SE15 is "I", set this field to 'N'.

If the Entry Type Code in the SE10 record is 06 FTZ, and the Bill Type Indicator in the SE15 is "I", set this field to 'N'.

If the Mode of Transportation Code in the SE10 record is any of those listed below, this field must be set to 'Y':

- 32 Auto
- 33 Pedestrian
- Road, other. Includes foot and animal-borne.
- 50 Mail
- 60 Passenger, Hand Carried
- 70 Fixed Transport Installations. Includes pipeline and powerhouse.

If the General Order Number field in the SE11 record is *not* {null} this field must be set to 'Y'.

If this is a shipment originating from Seizure (CBP custody), this field must be set to 'Y'.

Port of Entry is required when the non-AMS indicator is set to 'Y'.



When 'Y' is declared in this field, use of the SE16 record is mandatory.

Note 7

Bill type ='T' cannot be Non-AMS bill type and not allowed for type 86 entries.

Note 8

Bill Type Indicator values 'M' and 'H' are not valid for **Rail** mode of transportation (MOT 20, 21). Rail bills of lading are to be reported as 'R' (Regular/Simple).

Bill Type Indicator values 'M' and 'H' are not currently valid for **Truck** mode of transportation (MOT 30, 31). Truck bills of lading are to be reported as 'R' (Regular/Simple).

Bill Type Indicator values 'M' and 'H' are not currently valid for

Pipeline (MOT 70)
Passenger, Hand Carried (MOT 60)
Mail, (MOT 50)
Automobile (MOT 32)
Pedestrian (MOT 33)

Road, other. Includes Foot and Animal-Borne (MOT 34)

For Passenger, Hand Carried (MOT 60):

- Bill Type Indicator is reported as \rightarrow 'R' (Regular / Simple Bill of Lading)
- Issuer Code of Bill of Lading Number is reported as → [Space Filled]
- Bill of Lading Number is reported as → 'HANDCARRIED'
- Quantity reported must be greater than zero
- Non-AMS Indicator should be declared as 'Y'



For Passenger, Hand Carried (MOT 32):

*Bill of Lading Number is reported as → 'AUTOMOBILE' or 'VEHICLE'

For Automobile (MOT 33):

*Bill of Lading Number is reported as → 'PEDESTRIAN'

For Road, other. Includes Foot and Animal-Borne (MOT 34):

• *Bill of Lading Number is reported as → 'LIVECATTLE' or 'ANIMALBORNE'

[NOTE: These are only *suggestions* for standardized input. Local CBP may provide specific policy and guidance as to what should be declared in the Bill of Lading data field for these Modes of Transportation.]

Note 10

This record is not used for entry type 06 FTZ with one exception: If Privileged or Non- Privileged zone merchandise was removed from an FTZ in Port A, and has been transported to Port B, the Port of Entry for the 06, then the SE15 record is used to report the In-Bond Number and Bill.

Note 11

Bill Quantity is mandatory for entry type 86.

Note 12

Only one bill is allowed per entry for entry type 86. A master with one house bill is considered one bill for entry type 86.

Record Identifier SE16 (Input)

This is a **conditional** input record that provides data pertaining to the conveyance associated with the bill of lading number reported in the preceding SE15 record.

The inclusion of this record is mandatory if the bill of lading in the preceding SE15 record is Non-Automated.

When to use if a Split Shipment is involved:

If the cargo release transaction filing is for the full manifested quantity of the bill of lading, and the bill is a split shipment, then the SE16 record should *not* be submitted.

This record is used when filing for cargo release if the bill of lading is a split shipment <u>and</u> the bill quantity being declared is *less than the full manifested quantity* for the bill. The SE16 record will specify the manifest details (e.g. carrier, flight, date, bill qty) and specific bill quantity for which the cargo release transaction is being filed.

This record may be repeated once for each split part being represented on the cargo release transaction.

*[Refer to **Appendix** C to this document for examples of filing for Split Shipments.]

This record is not used for entry type 06 FTZ.

Record Identifier Si	Record Identifier SE16 (Input)				
Data Element	Length/	Position	Status	Description	Note
	Class				
Control Identifier	4AN	1-4	M	Must always equal SE16.	
Carrier Code	4AN	5-8	M	A code identifying the carrier.	3
Voyage/Flight/Trip	5X	9-13	M	The voyage/flight/trip number of the	3
Manifest Number				importing carrier.	
Date of Arrival	6N	14-19	M	A numeric date in MMDDYY (month,	2,3
				day, year) format representing the date of	
				arrival.	
Quantity	8N	20-27	M	The entered quantity associated with the	1,3
				bill of lading number being reported in	
				the related SE15 record. It is the smallest	
				exterior packaging unit.	
Unit of Measure	5X	28-32	О	The unit of measure corresponding to the	
				bill of lading quantity.	
Conveyance Name	20X	33-52	C	Name of the conveyance.	2
Filler	28X	53-80	M	Space fill.	

Note 1

This data field is used to indicate the quantity to be entered for each SE16 record (i.e. each 'split part') that is being reported on the cargo release transaction.

When the mode of transportation code in the SE10 record is Pipeline (70) enter the name of the pipeline as the conveyance name.

Date of Arrival must be reported.

Note 3

When the mode of transportation code in the SE10 record is Passenger, Hand Carried (60):

- Report the Carrier Code of the carrier which brought the passenger and the merchandise to the 1st Port of U.S. Unlading.
- Report the Voyage/Flight/Trip Manifest Number of the conveyance which brought the passenger and the merchandise to the 1st Port of U.S. Unlading.
- Report the Date of Arrival of the conveyance which brought the passenger and the merchandise to the 1st Port of U.S. Unlading.
- Report Quantity, for example, as '00000001' (padded with leading zeros).

	1	2	3.	4	5	6	7	8
12345678	39012345678	9012345	6789012345	6789012349	678901234	56789012349	6789012345	57890
SE11 SE15 R	54004280 E781 HANDCARRI 0005205231	ED		Z 60 8001016	50864701	4701	Y	

Record Identifier SE17 (Input)

This is an optional input record that provides data pertaining to the container or equipment associated with the bill of lading number in the immediately preceding SE15 record which holds the merchandise for which cargo release submission is being made.

This record is not used for entry type 06 FTZ.

Record Identifier SI	E17 (Input)				
Data Element	Length/	Position	Status	Description	Note
	Class				
Control Identifier	4AN	1-4	M	Must always equal SE17.	
Equipment Number	20AN	5-24	M	Equipment unit's full number including: the SCAC prefix, the sequencing or serial part of an equipment unit's identifying number, and the check digit	
Filler	56X	25-80	M	Space fill.	

Record Identifier SE20 (Input)

This is a conditional input record that provides reference data.

Record Identifier SE20 (Input)					
Data Element	Length/	Position	Status	Description	Note
	Class				
Control Identifier	4AN	1-4	M	Must always equal SE20.	
Reference Identifier	3AN	5-7	M	Code that defines the Reference Identifier.	1, 2
Qualifier					
Reference Identifier	50X	8-57	M	Reference data.	1, 2
Filler	23X	58-80	M	Space fill	

Note 1

Valid Reference Identifier Qualifier codes are:

Code	Description	Format
CR	Filer-defined Reference Number	9X
EN	Replacement Entry Number	11AN
IB	Replacement In-bond Number	11AN

Valid formats for In-bond Number are:

	NNNNNNN	CBP assigned IT number
	<u>NNN</u> NNNNNNN	Air Waybill number
		*(leading NNN = airline prefix code)
	XXXNNNNNNN	"Paperless" Master In-Bond format
FTZ	Replacement FTZ Admission Number	19AN
DIS	Filer-defined DIS Reference Number	
V1	Surety Code	3AN
AMT	Bond amount	10N
EXP	Express Consignment Shipment	"Y"
KII K	nown Importer Indicator *(see note below)	"Y"
RRN	Rail Reference Number	
PER	Perishable Goods Indicator	"Y"
CES	Consolidated Entry Summary Number	11AN
EDA	Estimated Date of Arrival	6N

CR is an optional Filer-defined reference number that will be returned in the SO response messages.

EN/IB/FTZ is the reference data provided by the filer in relation to the reason for the cancellation request selected in SE13.

When EN is reported as the Reference Identifier Qualifier the replacement entry number is to be reported in the following format: FFFNNNNNNN (FFF represents the Filer Code)

March 15, 2024 – Version 36.1

ACE Cargo Release/SE

SE-57

For Bond Type '9': Surety Code (V1) and Bond Amount (AMT) must be provided.

When **AMT** is reported as the Reference Identifier Qualifier the bond amount is to be reported in the following format:

- Left-justified
- Numeric only
- No leading Zeroes
- *Maximum* of 10N (10 digits)
- No commas, No decimal. (whole numbers only)
- Amount must be greater than Zero.

Examples: SE20AMT90000 (representing \$90,000 of bond value) SE20AMT10500000 (representing \$10,500,000 of bond value)

When the Reference Identifier Qualifier is **EXP**, the Reference Identifier must always be "Y" to indicate that this entry filing is for an express consignment shipment. This is to be used only in cases where the entry processing is to take place in an established express consignment CBP subport of the locale's standard Port of Entry.

When the Reference Identifier Qualifier **KII** is used, the Reference Identifier must always be "Y" to indicate that the Importer of Record in the SE10 record is a Known Importer.

*For CBP policy on usage of KII, refer to CSMS Message #15-000275, dated May 13, 2015, a copy of which can be found in Appendix B to this document.

RRN, Rail Reference Number, is an optional Rail Carrier-assigned reference number. When submitted in the ACE Cargo Release (SE) transaction data set, the Rail Reference Number will be returned to the filer in the SO response messages.

PER, Perishable Goods Indicator, is always optional. When the Reference Identifier Qualifier is **PER** the Reference Identifier must always be a "Y" to indicate that this cargo release filing is for merchandise which is perishable. (Please note that the submission of this indicator has no effect on the system processing of the Cargo Release transaction.)

CES, Consolidated Entry Summary indicator is optional. When the Reference Identifier Qualifier is **CES**, the Consolidated Entry Summary number must be provided for the Reference Identifier. This indicates that there is an associated Consolidated Entry Summary on file for the Cargo Release filing.

EDA, Estimated Date of Arrival Reference Identifier Qualifier is required for type 86 entries. When the Reference Identifier Qualifer is **EDA**, an estimated date of arrival must be provided for the Reference Identifier. This should be reported as MMDDYY.

Note 2

When the DIS indicator is reported in the SE13 record the Reference Identifier Qualifier code "DIS" (Filer-defined DIS Reference Number) is required. This is a filer-assigned reference number to identify the DIS submission. This reference number should be unique for the associated entry

Customs and Trade Automated Interface Requirements

number and should not be repeated for other DIS submissions for the same entry number, including for the entry summary and other post summary submissions.

The DIS submission related to the correction / cancellation request:



Customs and Trade Automated Interface Requirements

- should be transmitted *in advance of* the submission of the correction / cancellation request; and,
- should include the Filer-defined [DIS] Reference number which links it to the specific correction / cancellation request.



Record Identifier SE30 (Input)

This is a conditional header-level record that identifies the type of commercial entity whose identity is being reported.

When reporting a commercial entity, the SE30, SE35 and SE36 records must be used if the Entity Code in the SE30 record is equal to MF (Manufacturer), SE (Seller), CS (Consolidator), or LG (Stuffing Location). The SE30 record identifies the entity being reported. The SE35 and SE36 records provide parsed fields for address and geographical location reporting to accommodate the various conventions found in the formats of non US addresses.

If the SE30 record contains the Entity Code BY (Buyer) or ST (Ship To Party), the filer has the option of transmitting the SE30 to SE36 record grouping, or transmitting only the SE30 record to report the commercial entity, while records SE35 and SE36 are not used. (See Notes 1 and 2.)

If the SE30 record contains the Entity Code CN (Consignee), then only the SE30 record is used to report the commercial entity, while records SE35 and SE36 are not used.

Consignee Name and Address for low value shipments (Entry Type 11 and 86): In the special case of low value shipments, Entity Code CN (Consignee) may be transmitted in the SE30 record along with the Entity Name; and then the SE35 and SE36 records follow with the Entity Address. See Note 2 for business rules surrounding the submission of Name and Address.

If Entity Name and Address are being submitted for Entity Code CN, the filer must not submit the Entity Identifier Qualifier and must not submit the Entity Identifier.

Record Identifier SE30 (Input)					
Data Element	Length/	Position	Status	Description	Note
	Class				
Control Identifier	4AN	1-4	M	Must always equal SE30.	
Entity Code	3A	5-7	M	Code identifying the type of commercial entity being reported.	1, 2
Entity Name	35X	8-42	С	The name of the entity identified by the Entity Code.	2
Entity Identifier Qualifier	3X	43-45	С	This field must be used if the entity identifier is being supplied in lieu of name and address.	2, 3
Entity Identifier	20X	46-65	С	The code identified by the entity identifier qualifier.	2, 3
Filler	15X	66-80	M	This field is to be space filled	

Entity Codes:

Code	Description
MF	Manufacturer/Supplier
SE	Selling Party
BY	Buying Party
ST	Ship To Party
LG	Scheduled Container Stuffing Location
CS	Consolidator
CN	Consignee
BKP	Booking Party

Global Business Identifier (GBI) Pilot Entity Codes

SH	Shipper
EX	Exporter
DR	Distributor
PK	Packager

With the exception of Importer of Record which is reported in the SE10 record, all other required parties can be reported at the header or line level. The SE30, SE35, and SE36 records are used to report a party at the header level; the SE50, SE55, and SE56 records are used to report a party at the line level. Consignee (CN) and Manufacturer (MF) are required at the line level; however, if all line items have the same Consignee or Manufacturer, then that party may be reported at the header level only and will be deemed to be associated to all line items. The remaining parties are required at the header level, though may be reported at the line item if that allows for more accurate reporting.

For type 86, Consignee is required at the header level and only one Consignee is allowed per entry. The Consignee reported at the header level will be deemed to be associated to all line items. The SE30, SE35, and SE36 records are used to report a party at the header level. Filers may provide as the consignee, the name of the owner or purchaser "in care of" the address of the domestic warehouse or fulfillment center to which the shipment is destined or may provide this information separately. Seller is required at the line level, however if all line items have the same Seller, then that may be reported at the header level only and will be deemed to be associated to all line items. No other parties are required for entry type 86.

Each Entity Code may be reported a maximum of one time at the header level.

Consignee is reported using an identifier in an importer of record number format. Consignee is defined as the individual or firm in the United States on whose account the merchandise is shipped.

Note 2

Consignee Name and Address for Entry Type 11 and 86 low value shipments→



A single SE30 record can list either:

- Entity Identifier in an importer of record number format; *or*,
- Entity Name (SE30) [to be followed by Address (SE35 SE36)]

but not both.

The total of all HTS lines using a single unique Name and Address for the business entity CN must be less than \$2500.00 for Entry Type 11 and less than \$800 for Entry Type 86.



Valid values for Entity Identifier Qualifier and Entity Identifier are:

Qualifier	Description and Valid Entity Identifier Format
EI	Employer Identification Number (IRS #)
	Valid format is: NN-NNNNNNXX
	This qualifier may only be used with Entity Codes BY, ST, or CN
ANI	CBP-assigned Number
	Valid format is: YYDDPP-NNNNN
	This qualifier may only be used with Entity Codes BY, ST, or CN
34	Social Security Number
	Valid format is: NNN-NN-NNNN
	This qualifier may only be used with Entity Codes BY, ST, or CN

In these codes, A = alpha, N = number, X = alphanumeric or special characters, YY = the last two digits of the calendar year when the number is assigned, and DDPP = the district/port code where the number is assigned.

Use of CBP-created Encrypted Number [*Format: -CCCCCCCCCC] for Consignee is not accommodated for the ACE Cargo Release (SE) transaction at this time.

Note 4

When participating in the Global Business Identifier (GBI) Pilot, three SE31 Records must be submitted immediately following the SE30, one for each of the specified types of GBI identification, for these Entity Codes declared in the SE30 Record:

Code	Description
MF	Manufacturer/Supplier [Mandatory for GBI Pilot participation]
SE	Selling Party [Mandatory for GBI Pilot participation]
SH	Shipper [Mandatory for GBI Pilot participation]
EX	Exporter [Optional for GBI Pilot participation]
DR	Distributor [Optional for GBI Pilot participation]
PK	Packager [Optional for GBI Pilot participation]

^{*} The data element descriptor "C" indicates that the data element is special characters. The data value for the CBP-created Encrypted Number is a fixed-length format. When this format is valid to be reported, the value should be submitted in the as Left justified and then Space filled to the end of the 20-character length allotted for the Entity Identifier,

Record Identifier SE31 (Input)

Entity GBI Identifier

This is a conditional header level record that identifies the Global Business Identifiers (GBI) being reported on an entity. This is conditional based on participation in the Global Business Identifier pilot.

When participating in the Global Business Identifier (GBI) Pilot, three SE31 Records must be submitted immediately following the SE30, one for each of the specified types of GBI identification, for these Entity Codes declared in the SE30 Record:

Description
Manufacturer/Supplier
Selling Party
Shipper
Exporter
Distributor
Packager

Record Identifier SE31 (Input)						
Data Element	Length/ Class	Position	Status	Description	Note	
Control Identifier	4AN	1-4	M	Must always equal SE31.		
GBI Identifier Qualifier	4A	5-8	M	The type of identifier being reported. (LEI, GLN, DUNS)	1	
GBI Identifier	20AN	9-28	M	The identifier characters being reported.		
Filler	52X	29-80	M	This field is to be space filled		

Note 1:

The values allowed for GBI Identifier Qualifiers are:

Qualifier	Description
LEI	GLEIF
GLN	GS1
DUNS	Dun & Bradstreet

Record Identifier SE35 (Input)

Entity Address Record

This is a conditional header-level record used to transmit lines of the entity's address data. Only either an Entity Name or an Entity Identifier can be provided for each SE30. If the SE30 record contains an Entity Name, then the SE35 and SE36 records must be used. If the SE30 record contains an Entity Identifier, then the SE35 and SE36 records are not used.

Record Identifier SE35 (Input)					
Data Element	Length/	Position	Status	Description	Note
	Class				
Control Identifier	4AN	1-4	M	Must always equal SE35.	
Address Component	2AN	5-6	M	Address Component Qualifier describing the	1
Qualifier				information in the Address Information data	
				element	
Address	35X	7-41	M	Address Information corresponding to the	
Information				Address Component Qualifier data element	
Address Component	2AN	42-43	0	Address Component Qualifier describing the	1
Qualifier				information in the Address Information data	
				element	
Address	35X	44-78	О	Address Information corresponding to the	
Information				Address Component Qualifier	
Filler	2X	79-80	M	Space fill	

Note 1

Valid Address Component Qualifiers:

Code	Description
1	Street Number
2	Street Name
05	P.O. Box Number
12	Building Name
13	Apartment Number
14	Suite Number
15	Unstructured Street Address
28	Association Name
30	Pier
31	Wing
32	Floor Number
35	Room
37	Unit
57	Cross Street
AK	Building Number

Record Identifier SE36 (Input)

Entity Geographic Area Record

This is a conditional header-level record that provides data pertaining to the city, country, geographical sub entity code and postal code associated with the address of the entity reported in the SE30 record. Only either an Entity Name or an Entity Identifier can be provided for each SE30. If the SE30 record contains an Entity Name, then the SE35 and SE36 records must be used. If the SE30 record contains an Entity Identifier, then the SE35 and SE36 records are not used.

Record Identifier SE36 (Input)					
Data Element	Length/ Class	Position	Status	Description	Note
Control Identifier	4AN	1-4	M	Must always equal SE36.	
City Name	35X	5-39	M	The city portion of the address where the entity is located.	
Country Sub Entity Code	3AN	40-42	0	ISO subdivision code. Space fill if not applicable.	
Filler	6X	43-48	M	Space fill	
Postal Code	15X	49-63	C	Postal code (i.e. ZIP code in USA). Space fill if no postal code is available.	
Country Code	2A	64-65	M	The International Standards Organization (ISO) country code representing the country portion of the address. A list of ISO country codes is found in Appendix B of this publication.	
Filler	15X	66-80	M	Space fill.	

Record Identifier SE40 (Input)

This is a conditional input record that provides data pertaining to the record control number and country of origin. This record occurs only once per SE Line Grouping.

Record Identifier S.	Record Identifier SE40 (Input)					
Data Element	Length/	Position	Status	Description	Note	
	Class					
Control Identifier	4AN	1-4	M	Must always equal SE40.		
Line Item Identifier	3N	5-7	M	The line item identifier begins with 001 and is incremented by one each time record SE40 is repeated.		
Country of Origin	2A	8-9	M	The International Organization for Standardization (ISO) country code representing the country of origin. Valid ISO codes are listed in Appendix B of this publication.		
Filler	1AN	10	M	Space fill.		
Commercial Invoice Description	70X	11-80	0	A clear description of the commercial invoice line item in English. Broad, generalized language is unacceptable, as are tariff descriptions. Commercial description is not the same as the Harmonized Tariff description. Provide the description according to other agency instructions.		

Record Identifier SE41 (Input)

This is a conditional input record pertaining to the preceding SE40 record. This record provides information required for FTZ reporting. The SE41 record may be reported only once per SE Line Grouping.

The SE41 record is used *only* for Entry Type 06 FTZ. Do not submit if not required.

The SE41 record is mandatory for Entry Type 06 FTZ.

Record Identifier SE41 (Input)					
Data Element	Length/ Class	Position	Status	Description	Note
Control Identifier	4AN	1-4	M	Must always equal SE41.	
Zone Status	1A	5	M	Code indicating FTZ status. This field is required for entry type 06 (FTZ) entries. Code P = Privileged Foreign Code N = Non-privileged Foreign	1
				Code D = Domestic Code Z = Zone restricted *These two zone statuses are not used on type 06 consumption entries.	
Privileged FTZ Merchandise Filing Date	6N	6-11	C	**(See Note 2 for use guidance)** Space fill if NOT Privileged Foreign. Space fill if Privileged Foreign and the HTS number in the subsequent SE60 record is a current active HTS number. This data elementis used ONLY if: • the HTS number in the subsequent SE60 record is no longer an active HTS number; and, • the merchandise has been granted Privileged Foreign status.	2
				For Privileged Foreign status, (i.e., that merchandise that has not been manipulated or manufactured so as to effect a change in tariff), a numeric date in MMDDYY (month, day, year) format representing the date the merchandise was granted Privileged Foreign Status. This data element is NOT for use with HTS numbers which are currently active.	

Record Identifier SE41 (Input)				
FTZ Line Item Quantity	8N	12-19	M	Enter the quantity in units of this HTS Line (SE40 record) to be removed from the FTZ and entered into the Commerce of the U.S. Quantity entered must be a whole number. Quantity entered must be greater than Zero.
Filler	61X	20-80	M	Space fill.

No entry allowed for merchandise in Restricted Zone Status or Domestic Status

Note 2

This is a conditional input data field for use when the filer knows that the HTS number is no longer in the active HTS database for the current time period (e.g. the HTS is expired, superseded, or no longer exists). The HTS number is system validated for "active on dates" based on this date data: For Privileged Foreign (i.e., that merchandise that has not been manipulated or manufactured so as to effect a change in tariff), a numeric date in MMDDYY (month, day, year) format representing the date the merchandise was *granted* Privileged Foreign Status by CBP. The reason that this is important is that the merchandise may stay in the FTZ for years, and when being entered for consumption, the HTS number may no longer be valid.

1	2	3	4	5	6	7	8
12345678901234567	890123456	789012345	678901234	56789012345	678901234	56789012	34567890
SE40001FR							
SE41P031501000002	00						
SE50MF MANFACTURE	LOUIS LTD)					
SE551542 PLACE DE	S BDOS	CEDEX 2					
SE56AUBIERE				63170	FF	}	
SE608508800090							
SE61 8467290090							

Record Identifier SE50 (Input)

Entity Name and Type Record

This is a conditional line-level record that identifies the type of commercial entity whose identity is being reported as associated with the preceding SE40 record

When reporting a commercial entity, the SE50, SE55 and SE56 records must be used if the Entity Code in the SE50 record is equal to code MF (Manufacturer), SE (Seller), CS (Consolidator), or LG (Stuffing Location). The SE50 record identifies the entity being reported. The SE55 and SE56 records provide parsed fields for address and geographical location reporting to accommodate the various conventions found in the formats of non US addresses.

If the SE50 record contains the Entity Code CN (Consignee), then only the SE50 record is used to report the commercial entity, while records SE55 and SE56 are not used.

Consignee Name and Address for low value shipments (Entry Type 11): In the special case of low value shipments, Entity Code CN (Consignee) may be transmitted in the SE50 record along with the Entity Name; and then the SE55 and SE56 records follow with the Entity Address. See Note 2 for business rules surrounding the submission of Name and Address.

If Entity Name and Address are being submitted for Entity Code CN, the filer must not submit the Entity Identifier Qualifier and must not submit the Entity Identifier.

Record Identifier SE50 (Input)					
Data Element	Length/ Class	Position	Status	Description	Note
Control Identifier	4AN	1-4	M	Must always equal SE50.	
Entity Code	3A	5-7	M	Code identifying the type of commercial entity being reported.	1,2
Entity Name	35X	8-42	C	The name of the entity identified by the Entity Code.	2
Entity Identifier Qualifier	3X	43-45	O	This field must be used if the entity identifier is being supplied in lieu of name and address.	2, 3
Entity Identifier	20X	46-65	O	The code identified by the entity identifier qualifier.	2, 3
Filler	15X	66-80	M	This field is to be space filled	

Entity Codes:

Code	Description
MF	Manufacturer/Supplier
SE	Selling Party
BY	Buying Party
ST	Ship To Party
LG	Scheduled Container Stuffing Location
CS	Consolidator
CN	Consignee

Global Business Identifier (GBI) Pilot Entity Codes

SH	Shipper
EX	Exporter
DR	Distributor
PK	Packager

With the exception of Importer of Record which is reported in the SE10 record, all other required parties can be reported at the header or line level. The SE30, SE35, and SE36 records are used to report a party at the header level; the SE50, SE55, and SE56 records are used to report a party at the line level. Consignee (CN) and Manufacturer (MF) are required at the line level; however, if all line items have the same Consignee or Manufacturer, then that party may be reported at the header level only and will be deemed to be associated to all line items. The remaining parties are required at the header level, though may be reported at the line item if that allows for more accurate reporting.

For type 86, Consignee is required at the header level and only one Consignee is allowed per entry. The Consignee reported at the header level will be deemed to be associated to all line items. The SE30, SE35, and SE36 records are used to report a party at the header level. Filers may provide as the consignee, the name of the owner or purchaser "in care of" the address of the domestic warehouse or fulfillment center to which the shipment is destined or may provide this information separately. Seller is required at the line level, however if all line items have the same Seller, then that may be reported at the header level only and will be deemed to be associated to all line items. No other parties are required for entry type 86.

Each Entity Code may be reported a maximum of one time per Line Item (i.e. SE40 Record).

Consignee is reported using an identifier in an importer of record number format. Consignee is defined as the individual or firm in the United States on whose account the merchandise is shipped.

Note 2

A single SE30 record can list either:



Customs and Trade Automated Interface Requirements

- Entity Identifier in an importer of record number format; or,
- Entity Name (SE30) [to be followed by Address (SE35 SE36)]

but not both.

The total of all HTS lines using a single unique Name and Address for the business entity CN must be less than \$2500.00 for Entry Type 11 and less than \$800 for Entry Type 86.



Valid values for Entity Identifier Qualifier and Entity Identifier are:

Qualifier	Description and Valid Entity Identifier Format					
EI	Employer Identification Number (IRS #)					
	Valid format is: NN-NNNNNNXX					
	This qualifier may only be used with Entity Codes BY, ST, or CN					
ANI	CBP-assigned Number					
	Valid format is: YYDDPP-NNNNN					
	This qualifier may only be used with Entity Codes BY, ST, or CN					
34	Social Security Number					
	Valid format is: NNN-NN-NNNN					
	This qualifier may only be used with Entity Codes BY, ST, or CN					

In these codes, A = alpha, N = number, X = alphanumeric or special characters, YY = the last two digits of the calendar year when the number is assigned, and DDPP = the district/port code where the number is assigned.

Use of CBP-created Encrypted Number [*Format: -CCCCCCCCCC] for Consignee is not accommodated for the ACE Cargo Release (SE) transaction at this time.

Note 4

When participating in the Global Business Identifier (GBI) Pilot, three SE51 Records must be submitted immediately following the SE50, one for each of the specified types of GBI identification, for these Entity Codes declared in the SE50 Record:

<u>Code</u>	Description
MF	Manufacturer/Supplier [Mandatory for GBI Pilot participation]
SE	Selling Party [Mandatory for GBI Pilot participation]
SH	Shipper [Mandatory for GBI Pilot participation]
EX	Exporter [Optional for GBI Pilot participation]
DR	Distributor [Optional for GBI Pilot participation]
PK	Packager [Optional for GBI Pilot participation]

^{*} The data element descriptor "C" indicates that the data element is special characters. The data value for the CBP-created Encrypted Number is a fixed-length format. When this format is valid to be reported, the value should be submitted in the as Left justified and then Space filled to the end of the 20-character length allotted for the Entity Identifier.

Record Identifier SE51 (Input)

Entity GBI Identifier

This is a conditional line level record that identifies the Global Business identifiers (GBI) being reported on an entity. This is conditional based on participation in the Global Business Identifier pilot.

When participating in the Global Business Identifier (GBI) Pilot, three SE51 Records must be submitted immediately following the SE50, one for each of the specified types of GBI identification, for these Entity Codes declared in the SE50 Record:

Code	Description
MF	Manufacturer/Supplier
SE	Selling Party
SH	Shipper
EX	Exporter
DR	Distributor
PK	Packager

Record Identifier SE51 (Input)					
Data Element	Length/ Class	Position	Status	Description	Note
Control Identifier	4AN	1-4	M	Must always equal SE51.	
GBI Identifier Qualifier	4A	5-8	M	The type of identifier being reported. (LEI, GLN, DUNS)	1
GBI Identifier	20AN	9-28	M	The identifier characters being reported.	
Filler	52X	29-80	M	This field is to be space filled	

Note 1:

The values allowed for GBI Identifier Qualifiers are:

Qualifier	Description
LEI	GLEIF
GLN	GS1
DUNS	Dun & Bradstreet

Record Identifier SE55 (Input)

Entity Address Record

This is a conditional line-level record used to transmit lines of the entity's address data. Only either an Entity Name or an Entity Identifier can be provided for each SE50. If the SE50 record contains an Entity Name, then the SE55 and SE56 records must be used. If the SE50 record contains an Entity Identifier, then the SE55 and SE56 records are not used.

Record Identifier S.	Record Identifier SE55 (Input)							
Data Element	Length/ Class	Position	Status	Description	Note			
Control Identifier	4AN	1-4	M	Must always equal SE55.				
Address Component Qualifier	2AN	5-6	M	Address Component Qualifier describing the information in the Address Information data element	1			
Address Information	35X	7-41	M	Address Information corresponding to the Address Component Qualifier data element				
Address Component Qualifier	2AN	42-43	O	Address Component Qualifier describing the information in the Address Information data element	1			
Address Information	35X	44-78	0	Address Information corresponding to the Address Component Qualifier				
Filler	2X	79-80	M	Space fill				

Note 1

Valid Address Component Qualifiers:

Code	Description
1	Street Number
2	Street Name
05	P.O. Box Number
12	Building Name
13	Apartment Number
14	Suite Number
15	Unstructured Street Address
28	Association Name
30	Pier
31	Wing
32	Floor Number
35	Room
37	Unit
57	Cross Street
AK	Building Number

Record Identifier SE56 (Input)

Entity Geographic Area Record

This is a conditional ACE Cargo Release (SE) line-level record that provides data pertaining to the city, country, geographical sub entity code and postal code associated with the address of the entity reported in the SE50 record. Only either an Entity Name or an Entity Identifier can be provided for each SE50. If the SE50 record contains an Entity Name, then the SE55 and SE56 records must be used. If the SE50 record contains an Entity Identifier, then the SE55 and SE56 records are not used.

Record Identifier S.	Record Identifier SE56 (Input)							
Data Element	Length/ Class	Position	Status	Description	Note			
Control Identifier	4AN	1-4	M	Must always equal SE56.				
City Name	35X	5-39	M	The city portion of the address where the entity is located.				
Country Sub Entity Code	3AN	40-42	0	ISO subdivision code. Space fill if not applicable.				
Filler	6X	43-48	M	Space fill				
Postal Code	15X	49-63	C	Postal code (i.e. ZIP code in USA). Space fill if no postal code is available.				
Country Code	2A	64-65	M	The International Standards Organization (ISO) country code representing the country portion of the address. A list of ISO country codes is found in Appendix B of this publication.				
Filler	15X	66-80	M	Space fill.				

Record Identifier SE60 (Input)

This is a conditional input record that provides data pertaining to the preceding SE40 record. This record is repeated as often as necessary.

Record Identifier SE60 (Input)							
Data Element	Length/	Position	Status	Description	Note		
	Class						
Control Identifier	4AN	1-4	M	Must always equal SE60.			
HTS Number	10AN	5-14	M	The appropriate duty/statistical reporting number under which the article is classified in the <i>Harmonized Tariff Schedule of the United States Annotated</i> (HTS).	1, 2		
Line Item Value	10N	15-24	С	The line item value in whole US dollars.	3		
Filler	56X	25-80	M	Space fill.			

Note 1

If the Entry type in the SE10 record is 23 TIB, a minimum of two SE60 records are required. These SE60 records *are submitted in pairs* as follows:

First SE60 record: The HTS Number field must contain a valid 9813 HTS number. Second SE60 record: The HTS Number field must contain a valid HTS number which identifies the merchandise being imported.

	1	2	3	4	5	6	7	8
1234567	789012345	6789012345	6789012345	678901234	5678901234	5678901234	678901234	567890
SE40001	LDE PASSE	NGER MOTOR	VEHICLE					
SE50MF	ELECTRIC	CH Y HOLLIS	TER		and the late of	0.655		
SE55014	190			02D	JDELHOFFSTF	RASSE		
SE56MUN	NCHENBUNG	CHEN			00788	DE		
SE60986	2008068							
SE60870	3230062							

Note 2

When submitting an entry in which a heading or subheading Chapter 99 is claimed on imported merchandise, the following instructions will apply for the order of reporting the HTS on an entry line.

- 1. Chapter 99 HTS number(s)
- 2. Chapter 1-97 Commodity Tariff

The entered value of the commodity being imported on the entry line should be reported on the Chapter 1-97 HTS classification for the commodity being imported.

If the Consignee Name and Address is provided in the SE30 to SE36, or in the SE50 to SE56 records immediately preceding this SE60 record, then reporting the Line Value is mandatory.

The line value is mandatory for type 86 entries.



Record Identifier SE61 (Input)

This is a **conditional** input record pertaining to the preceding SE60 record. This record provides information required for FTZ reporting when the zone merchandise is in Privileged Foreign status (SE41 record) *and* the HTS reported in the preceding SE60 record is no longer an active HTS number.

The SE61 record may be reported only once per Harmonized Tariff Schedule Grouping.

The SE61 record is reported *only* when:

- Privileged Foreign status is declared in the preceding SE41 record; and,
- the associated HTS declared in the preceding SE60 record is no longer an active HTS number.

The SE61 record is used *only* for Entry Type 06 FTZ. Do not submit if not required.

The SE61 record is conditional for Entry Type 06 FTZ.

Record Identifier SE61 (Input)						
Data Element	Length/	Position	Status	Description	Note	
	Class					
Control Identifier	4AN	1-4	M	Must always equal SE61.		
Current HTS	10AN	5-14	M	FTZ Privileged Foreign Status Add'l Detail	1	
Number for PF Status Merchandise				A mandatory data element that is to be used to report the current Harmonized Tariff Schedule number that fully or partially describes/classifies the article.		
				Report the full 10-digit classification number.		
Filler	66X	15-80	M	Space fill.		

Note 1

This data element will be used for the purpose of identifying current PGA flagging for the merchandise being entered into the Commerce.

The duty rate and statistical reporting requirements for the HTS number reported in this data field will not be used for entry summary reporting or duty calculation purposes.

1	2	3	4	5	6	7	8
1234567890123456	789012345	67890123456	78901234	567890123456	789012345	6789012345	67890
SE40001FR							
SE41P03150100000	200						
SE50MF MANFACTUR	E LOUIS L	.TD					
SE551542 PLACE D	ES BDOS	CEDEX 2					
SE56AUBIERE				63170	FR		
SE608508800090							
SE61 8467290090							
SE61 8467290090							

Record Identifier SF10 (Input)

This is a mandatory header input record that provides information related to the submission/shipment type, ISF Importer number, and bonding details.

Record Identifier SF10 (Input)							
Data Element	Length/ Class	Position	Status	Description	Note		
Control Identifier	4AN	1-4	M	Must always equal SF10.			
ISF Submission Type	1N	5	M	Always code 1 = Importer Security Filing 10 (ISF-10) submission	1		
Shipment Type Code	2N	6-7	M	Code identifying the type of shipment being submitted.	2		
Action Code	1A	8	M	A = Add, $D = Delete$, $R = Replace$	3		
Action Reason Code	2X	9-10	С	CT = Complete Transaction	3		
ISF Importer Number Qualifier	3X	11-13	M	Qualifier denoting the type of data provided in the ISF Importer Number field.	4		
ISF Importer Number	15X	14-28	M	ISF Importer Number	4		
Reserved	8X	29-36	M	Space fill.			
Mode of	2N	37-38	O	Ocean vessel non-containerized = '10'			
Transportation Code				(Break Bulk) Ocean vessel containerized = '11'			
ISF Transaction Number	15X	39-53	С	Unique transaction identifier assigned by CBP. CBP will assign a unique ISF Transaction Number (FFF-NNNNNNNNNNNNNN) that will be returned in the SF10 record of the output response from CBP to the ISF filer in the SN transaction set. FFF=Filer code and NNNNNNNNNNNNNNN=numeric sequence number. This field needs to be space filled if the Action Code is Add.			
SCAC Identifier	4A	54-57	О	Standard Carrier Alpha Code. The SCAC of the vessel operator that is transporting the container.			
Bond Holder	15X	58-72	M	Space fill for Unified Entry/ISF filing	5		
Bond Activity Code	2AN	73-74	M	Space fill for Unified Entry/ISF filing	5		
Bond Type	1N	75	M	Space fill for Unified Entry/ISF filing	5		
Filler	3X	76-78	M	Space fill			
Country of Issuance	2A	79-80	M	Space fill for Unified Entry/ISF filing.			

When one of the ISF-10 submission types is used, the SF data set must have an SF30 record for each of the following Entity Codes: MF, SE, BY, ST, CS, CN, IM* and LG.

As part of the Unified Entry/ISF transaction processing, the CBP system will create an SF30 record with the business entity type IM, Importer of Record. The data for this record will be derived from the ISF Importer listed in the SF10 record.

In cases where ISF Submission Types '3' or '4' have been previously used and another replace transaction must be submitted to CBP, please continue to use these ISF Submission Types and use the stand-alone ISF transaction to update your filing. DO NOT use '1 or '2' after you have modified an ISF using '3' or '4'.

Note 2

Valid values for shipment type code are:

Code	Description	
1	Standard or regular filings	
2	To Order Shipments	
04	Military, Government	
07	US Goods Returned	
9	International Mail Shipments	

Outer Continental Shelf Shipments

Note 3

10

For a "Delete" Action Code, only the SF10 record is required to be submitted with the ISF transaction number that was previously provided in the SN output transaction.

For Action Reason Code, CT is mandatory when Action Reason Code is 'A' (Add) or 'R' (Replace):

CT = **Complete Transaction** – All data is present, no special flexibility rules apply. If "CT" is used, the ISF can be updated if necessary, but CBP does not require the ISF to be updated.

In a Unified Entry/ISF filing, the Importer of Record for entry purposes (reported in the SE10 Record) and the ISF Importer (reported in the SF10 Record) <u>must</u> be the same entity, with the <u>same</u> Importer of Record Number.

The qualifiers for data element ISF Importer Number Qualifier (left justified) are:

EI Employer Identification Number (IRS #)

ANI CBP-assigned Number 34 Social Security Number

Valid formats for the ISF Importer Number are:

NN-NNNNNNXX Internal Revenue Service (IRS) Number

YYDDPP-NNNN CBP Assigned Number NNN-NN-NNNN Social Security Number

In these codes, N = number, X = alphanumeric, YY = the last two digits of the calendar year when the number is assigned, DDPP = the district/port code where the number is assigned.

If the ISF Importer Number is in the Employer Identification Number format, and the last two positions are blank, the system may convert the blanks to zeroes. Importer Security Filing output data may show the last two positions of the ISF Importer Number as zeroes when two blanks were input.

A Bond Type 9 may only be used with a Bond Activity Code 16. If this condition is present, an SF20 is mandatory for both the Surety Code (V1) and the Bond Reference Number (SBN). Note: the Bond Reference Number is NOT the bond number.

Bond information is mandatory for all Add or Replace transactions when the Shipment Type code = 01, 02, 07, or 10. Space fill for all other transactions.

If the ISF Importer is the same party as the Importer of Record, these fields must be space filled. The bond information submitted in the entry portion of the submission will also be used to satisfy the bond requirements for ISF.

Valid formats for the Bond Holder are:

NN-NNNNNNXX Internal Revenue Service (IRS) Number

YYDDPP-NNNN CBP Assigned Number NNN-NN-NNNN Social Security Number

The valid Bond Activity Codes are:

Code Description

- 1 Importer or Broker
- 2 Custodian of Bonded Merchandise
- 3 International Carrier
- 4 Foreign Trade Zone Operator
- 16 ISF Bond

The valid ISF Bond Types are:

- 8 Continuous
- 9 Single Transaction

Record Identifier SF20 (Input)

This is a conditional input record that provides reference data.

Record Identifier SF20 (Input)							
Data Element	Length/ Class	Position	Status	Description	Note		
Control Identifier	4AN	1-4	M	Must always equal SF20.			
Reference Identifier Qualifier	3AN	5-7	M	Code that defines the Reference Data.	1		
Reference Identifier	50x	8-57	M	Reference data. Do not include spaces, hyphens, slashes or other special characters.			
Filler	23X	58-80	M	Space fill			

Note 1

Valid qualifier codes are:

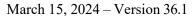
SBN Bond Reference Number (Note: this is NOT the same as the bond number)

V1 Surety Code

CR User-defined Reference Number

V1 and SBN are required if the Bond Activity code is '16' and the Bond Type is '9'.

CR is an optional user-defined field that will be returned in both the SN and SA messages.



Record Identifier SF25 (Input)

This is an optional input record that is used to report information for each container.

Record Identifier S	Record Identifier SF25 (Input)							
Data Element	Length/ Class	Position	Status	Description	Note			
Control Identifier	4AN	1-4	M	Must always equal SF25.				
Equipment Description Code	2X	5-6	M	Code that describes the equipment. Valid codes are listed in Appendix B of this publication.				
Equipment Initial	4A	7-10	M	Alpha prefix preceding the equipment serial number				
Equipment Number	15N	11-25	M	Serial number of the equipment				
Equipment Number Check Digit	1N	26	С	Check digit of the equipment number. Not all intermodal equipment have a check digit but if the equipment has a check digit, it must be reported in this location.				
Equipment Size Type Code	4AN	27-30	0	Code identifying the type of equipment. Valid codes are listed in Appendix B of the ISF publication.				
Filler	50X	31-80	M	Space fill				

Record Identifier SF30 (Input)

This is a mandatory record that identifies the type of commercial entity whose identity is being reported.

The SF data set must have an SF30 record for *each* of the following Entity Codes: MF, SE, BY, ST, CS, LG, CN, and IM*.

*As part of the Unified Entry/ISF processing, the CBP system will create an SF30 record with the entity type IM (Importer of Record). The data for this record will be derived from the ISF Importer listed in the SF10 record. There can only be a single Importer of Record reported for an ISF. <u>An SF30 with Entity Code IM should *not* be included in the Unified Entry/ISF filing.</u>

If the SF30 record contains the Entity Code CN (Consignee), then only the SF30 record is used to report the commercial entity, while records SF31, SF35, and SF36 are not used. Consignee is defined as the individual or firm in the United States on whose account the merchandise is shipped.

When reporting a commercial entity, the SF30, SF35 and SF36 records must be used if the Entity Code in the SF30 record is equal to code MF (Manufacturer), SE (Seller), BY (Buyer), ST (Ship To Party), CS (Consolidator), LG (Stuffing Location) or BKP (Booking Party). The SF30 record identifies the entity being reported. The SF35 and SF36 records provide parsed fields for address and geographical location reporting to accommodate the various conventions found in the formats of non US addresses. Alternatively, a FIRMS code may be used to report ST (Ship To Party). When a FIRMS Code is used to report the Ship To Party, only the SF30 record is required.

For each MF (Manufacturer) loop, the SF30, SF31 (Optional), SF35, and SF36 records must be followed by the SF40 record(s) containing the Harmonized Tariff Schedule and Country of Origin information relevant to that manufacturer.

Record Identifier S.	Record Identifier SF30 (Input)							
Data Element	Length/ Class	Position	Status	Description	Note			
Control Identifier	4AN	1-4	M	Must always equal SF30.				
Entity Code	3A	5-7	M	Code identifying the type of commercial entity being reported.	1			
Entity Name	35X	8-42	С	The name of the entity identified by the Entity Code. This field must be blank if an Entity Identifier is used.				
Entity Identifier Qualifier	3X	43-45	С	This field must be used if the entity identifier is being supplied in lieu of name and address. This field is mandatory if the entity identifier is CN.	2			
Entity Identifier	20X	46-65	С	The code identified by the entity identifier qualifier. This field is mandatory if the entity identifier is CN.	2			
Country Code	2AN	66-67	M	Space fill for Unified Entry/ISF filing				
Date of Birth (DOB)	8X	68-75	M	Space fill for Unified Entry/ISF filing				
Filler	5X	76-80	M	Space fill.				

Entity Codes:

Code	Description
MF	Manufacturer/Supplier
SE	Selling Party
BY	Buying Party
ST	Ship To Party
LG	Scheduled Container Stuffing Location
CS	Consolidator
BKP	Booking Party
CN	Consignee

Consignee (CN) is reported using an identifier in an importer of record number format. All the other parties are required to be reported using a name and address. Consignee is defined as the individual or firm in the United States on whose account the merchandise is shipped.

Note 2

Valid values for Entity Identifier Qualifier are:

EI = Employer Identification Number (IRS #)
Valid format is: NN-NNNNNXX
This qualifier may only be used with Entity Code CN.

ANI = CBP-assigned Number
Valid format is: YYDDPP-NNNN
This qualifier may only be used with Entity Code CN.

In these codes, A = alpha, N = number, X = alphanumeric, YY = the last two digits of the calendar year when the number is assigned, DDPP = the district/port code where the number is assigned and C = alphanumeric or special character.

CIN = CBP encrypted Consignee ID

Valid format is: -CCCCCCCCC

[The data element format descriptor "C" indicates that the data reported consists of special characters.]

This qualifier may only be used with Entity Code CN.

34* = Social Security Number
Valid format is: NNN-NN-NNN
This qualifier may only be used with Entity Code CN.

FR = Facility Information Resource Management System (FIRMS) Code

Valid format is: ANNN

This qualifier may only be used with Entity Code ST.

If the SF30 record contains an Entity Name, then the SF35 and SF36 records must be used. If the SF30 record contains an Entity Identifier, then the SF31, SF35 and SF36 records are not used.



Record Identifier SF31 (Input)

This is an optional record that provides a secondary name for the commercial entity reported in the previous SF30 record.

Record Identifier SF31 (Input)					
Data Element	Length/	Position	Position Status Description		Note
	Class				
Control Identifier	4AN	1-4	M	Must always equal SF31.	
Entity Code	3A	5-7	M	Code identifying the type of secondary	1
				name.	
Entity Name	35X	8-42	M	The secondary name of the entity reported in	
				the SF30 record.	
Filler	38X	43-80	M	Space fill	

Note 1

Valid Entity Codes are:

Code	Description
ALA	Alternative Addressee
DH	Doing Business As
DV	Division
NU	Formerly Known As
NV	Formerly Doing Business As
XD	Alias (Other Names Used)
NV	Formerly Doing Business As

Record Identifier SF35 (Input)

This is a conditional record used to transmit lines of the entity's address data. Only either an Entity Name or an Entity Identifier can be provided for each SF30. If the SF30 record contains an Entity Name, then the SF35 and SF36 records must be used. If the SF30 record contains an Entity Identifier, then the SF31, SF35 and SF36 records are not used.

Record Identifier S.	Record Identifier SF35 (Input)				
Data Element	Length/	Position	Status	Description	Note
	Class				
Control Identifier	4AN	1-4	M	Must always equal SF35.	
Address Component	2AN	5-6	M	Address Component Qualifier describing the	1
Qualifier				information in the Address Information data	
				element	
Address	35AN	7-41	M	Address Information corresponding to the	
Information			4	Address Component Qualifier data element	
Address Component	2AN	42-43	О	Address Component Qualifier describing the	1
Qualifier				information in the Address Information data	
				element	
Address	35AN	44-78	0	Address Information corresponding to the	
Information				Address Component Qualifier	
Filler	2X	79-80	M	Space fill	

Note 1

Valid Address Component Qualifiers:

Description			
Street Number			
Street Name			
P.O. Box Number			
Building Name			
Apartment Number			
Suite Number			
Unstructured Street Address			
Association Name			
Pier			
Wing			
Floor Number			
Room			
Unit			
Cross Street			
Building Number			

Record Identifier SF36 (Input)

This is a conditional record that provides data pertaining to the city, country, geographical sub entity code and postal code associated with the address of the entity reported in the SF30 record. Only either an Entity Name or an Entity Identifier can be provided for each SF30. If the SF30 record contains an Entity Name, then the SF35 and SF36 records must be used. If the SF30 record contains an Entity Identifier, then the SF31, SF35 and SF36 records are not used.

Record Identifier S.	Record Identifier SF36 (Input)				
Data Element	Length/	Position	Status	Description	Note
	Class				
Control Identifier	4AN	1-4	M	Must always equal SF36.	
City Name	35AN	5-39	M	The city portion of the address where the	
				entity is located.	
Country Sub Entity	3AN	40-42	С	ISO subdivision code -	
Code			4	http://www.unece.org/cefact/locode/service/	
				sublocat.htm. Space fill if not applicable.	
Filler	6X	43-48	M	Space fill	
Postal Code	15AN	49-63	C	Postal code (i.e. ZIP code in USA). Space fill	
		`		if no postal code is available.	
Country Code	2A	64-65	M	The International Standards Organization	
				(ISO) country code representing the country	
				portion of the address. A list of ISO country	
				codes is found in Appendix B of this	
				publication.	
Filler	15X	66-80	M	Space fill.	

Record Identifier SE90 (Output)

This is a mandatory output record that provides either an error or acceptance message.

NOTE: There are two types of SE90 records; a record-level SE90 and a message-level SE90. The record-level SE90 provides a description of the error related to a specific record/field. The message-level SE90 provides the status of the ACE Cargo Release entry filing.

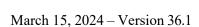
Record Identifier S.	Record Identifier SE90 (Output)					
Data Element	Length/	Position	Status	Description	Note	
	Class					
Control Identifier	4AN	1-4	M	Must always equal SE90.		
Message Type Code	2AN	5-6	M	01 = Message Rejected		
				02 = Message Accepted		
				03 = Message Accepted with Warning(s)		
			1	04 = Message Referred to Human Review		
				11 = Record Rejected		
				13 = Record Accepted with a Warning		
Message Identifier	3AN	7-9	C	A code that identifies the message.		
Code		· ·				
Narrative Message	40X	10-49	M	Narrative message text.		
Text						
Filler	31X	50-80	M	Space-fill		

Appendix A (updated 10/8/2015)

<u>Instructions for Submission of Documents via E-mail to CBP Document Imaging System (DIS)</u>

* Filers should refer to following document for the most current instructions for submitting documents to CBP in support of ACE Cargo Release (SE) transactions:

Appendix B of the *Document Imaging System Implementation Guide* (CATAIR)



Appendix B

CSMS #15-000275

Title: Implementation of Broker Known Importer Program (BKIP)

Date: 5/13/2015 1:40:44 PM To: Automated Broker Interface

The purpose of this message is to announce the implementation of the Broker-Known Importer Program (BKIP). Through the BKIP, licensed customs brokers would alert CBP that the importer on an entry is known to the customs broker and that the customs broker has advised the importer of their compliance responsibilities pertaining to customs regulations. BKIP would create a framework whereby customs brokers could discuss with their importer clients in greater depth the importer's trade activities in the context of import regulations. These conversations may increase the importer's compliance understanding and enhance the communication between broker and client. With the BKIP indicator factoring into CBP's cargo risk segmentation, the importer may also benefit from improved cargo targeting by CBP at the time of arrival. In summary, BKIP offers an additional avenue for CBP to collaborate with the trade to enhance the sharing of trade intelligence.

Automated Commercial Environment functionality for the transmission of the BKIP indicator has been deployed, thus allowing licensed customs brokers the ability to transmit a Known Importer indicator when filing an entry on behalf of a Known Importer client.

Further questions regarding the implementation of the Broker-Known Importer Program may be directed to the National Customs Brokers and Forwarders Association of America at BKIP@NCBFAA.org or to CBP at commercialanalysis@cbp.dhs.gov.

Appendix C

Example Scenarios For Filing When A Split Shipment Is Involved

Regular Bill of Lading 12345 is a Split Shipment, with manifested quantity of 100, and arrives in three split parts.

If the mode of transportation is Air, the examples shown below can be used file a Cargo Release for a split *House Bill of Lading* as well.

```
SE15 Master Bill of Lading 12345
SE15 House Bill of Lading TEC49875
```

Example 1:

Single Cargo Release transaction [Entry# ITC-44465001] is filed for the full manifested bill quantity. No In-Bond movements are involved.

If the mode of transportation is not Air, the filing **must** be for the full manifested <u>Master</u> bill of lading quantity.

SE15 [Regular Bill of Lading 12345 Qty = 100]

Example 2:

Single Cargo Release transaction [Entry# ITC-44465001] is filed for the full manifested bill quantity. An In-Bond movement is involved for Split Part B.

If the mode of transportation is Air, the Importer has the option of filing one SE15 (Example 1).

If the mode of transportation is not Air, the Importer has the option of filing one SE15 (Example 1) only if the filing is for the full manifested <u>Master</u> bill of lading quantity.

Or, if desired, the Importer has the option of filing the complete split shipment details >

SE15 Regular Bill of Lading 12345
SE16 [Manifest Information (Split Part A) Qty = 20]
SE16 [Manifest Information (Split Part C) Qty = 50]
SE15 [In-Bond Number]
SE15 Regular Bill of Lading 12345
SE16 [Manifest Information (Split Part B) Qty = 30]

Example 3:

Originally, the Cargo Release transaction [Entry# ITC-44465001] is filed for the full manifested bill quantity for Regular Bill of Lading *12345*.

Split Shipment for Bill of Lading 12345, with manifested quantity of 100, arrives in three split parts. Split Part B arrives within 10 days of Split Part B. Split Part C arrives 11 days after Split Part A.

Cargo Release transaction [Entry# ITC-44465001] is released by the CBP system for Split Part A and Split Part B only. The total bill quantity released is 50 on Entry# ITC-44465001.

As Split Part C is not qualified to be released on Entry# ITC-44465001, Cargo Release transaction [Entry# ITC-44465002] is filed for Split Part C.

Entry# ITC-44465001 (as submitted by the filer)

SE15 Regular Bill of Lading 12345

Entry# ITC-44465002

SE15 Regular Bill of Lading 12345

SE16 [Manifest Information (Split Part C) Qty = 50]

Example 4:

Split Shipment for Regular Bill of Lading 12345, with manifested quantity of 100, arrives in three split parts.

Cargo Release transaction [Entry# ITC-44465001] is filed for less than the full manifested bill quantity for Bill of Lading 12345, for specific merchandise that arrives on more than one split part.

Cargo Release transaction [Entry# ITC-44465002] is filed for less than the full manifested bill quantity for Bill of Lading *12345*, for specific merchandise that arrives on more than one split part.

Entry# ITC-44465001

- SE15 Regular Bill of Lading 12345
- **SE16** [Manifest Information (Split Part A) Qty = 15]
- SE16 [Manifest Information (Split Part B) Qty = 21]
- SE16 [Manifest Information (Split Part C) Qty = 28]

Entry# ITC-44465002

- SE15 Regular Bill of Lading 12345
- SE16 [Manifest Information (Split Part A) O(ty = 5)
- SE16 [Manifest Information (Split Part B) Qty = 9]
- **SE16** [Manifest Information (Split Part C) Qty = 32]

Table of Changes: Version 1 through Version 18

(*See "Table of Changes: V19 – Forward" at the beginning of this document for changes made after Version 18)

Revision Number	Date of Change	Section(s) Affected	Brief Description of Change
		. ,	
18	July 15, 2016	 a. Table of Contents b. Transaction Processing c. Input Record Usage Map 	Updated page numbers and page hyperlinks Updated text throughout the document - "SE" replaced where appropriate with "ACE Cargo Release (SE)".
		d. Record Layouts	Updated text of Transaction Processing:
			Updated list of eligible MOT types
		· ·	Updated list of eligible entry types
			 Updated references to local port clusters for cross-port processing
			• Replaced sub-section <i>General Rules</i> with new sub-section <i>Record Layout Key</i> .
			• Text of <i>Record Layout Key</i> aligns with ACE CATAIR Appendix Q, Record Layout Key, dated July 10, 2013.
			• Added sub-section <i>Additional Record Key Layout Rules</i> to further clarify format reporting in this CATAIR Chapter.
			Updated the text of <i>Note 2</i> of the Input Record Usage Map to make the filing of the SE13 record mandatory when submitting an SE transaction with Action Code = 'D'.
			Updated the header text of Input Usage Map for submitting an SE transaction with Action Code = 'U'.
			• Added <i>Notes</i> 1, 2, and 3
			Updated SE10 record:
			Updated description text to the following data elements to clarify reference to <u>ACS CATAIR</u> Chapters publication appendices:
			Entry Number
			○ Entry Type

Revision			
Number	Date of Change	Section(s) Affected	Brief Description of Change
			 Mode of Transportation (MOT) Code
			• Updated text of <i>Note 2</i> removing the notation that entry types 06, 21, 22, and 23 are for "For Future Use"
			 Added text to Note 7 regarding a derived Port of Entry when an In- Bond is associated with the shipment.
			 Updated text of Notes 9 and 10 to remove 'For Future Use' designation
			Updated text of Note 9 to reflect local port clusters for cross-port processing.
			Updated SE11 record:
			Updated Description text for Elected Exam Site (FIRMS).
			Updated Data Element text for Conveyance Name or FTZ Zone ID with important comment.
			Updated Note 1 with a raw data text format example.
			 Updated Note 2 to reflect local port clusters for cross-port processing.
			Updated text of Note 6 to correct format example and added a raw data text format example.
			Updated SE15 record:
			Updated Description text for <i>Bill Type Indicator</i> specifying the use of Bill Type R for Mode Truck and Mode Rail, and references to new Note 9.
			Updated text of Note 1 with new section on reporting of Bills of Lading on Rail shipments.
			Updated text of Note 8 specifying use of Bill Type R for Mode Truck
			Added new Note 9

Revision Number	Date of Change	Section(s) Affected	Brief Description of Change
Nullibei	Date of Change	Section(s) Affected	
			 Updated Description text for Issuer Code of Bill of Lading Number.
			 Updated Description text for Bill of Lading Number, and references to new Note 9.
			 Updated Description text for Quantity, and references to new Note 9.
			 Updated text of Note 1
			 Updated text of Note 2
			• Removed 'For Future Use' designation from Note 3.
			 Updated text of Note 5 regarding Entry Type 06.
			Updated Note 9
			Updated SE16 record:
			Carrier Code: Added reference to new Note 3 regarding MOT 60
			Voyage/Flight/Trip Manifest Number: Added reference to new Note 3 regarding MOT 60
			Date of Arrival: Added reference to new Note 3 regarding MOT 60
			• <i>Quantity</i> : Added reference to new Note 3 regarding MOT 60
			 Added new Note 3 regarding MOT 60, Passenger, Hand Carried.
			Updated SE20 record:
			Added new Reference Identifier Qualifier, RRN.
			Updated text of Note 1 providing detail formatting direction for various Reference Identifier Qualifier values
			Added text in Note 1 referring reader to new Appendix B for CBP policy guidance on use of Reference Identifier Qualifier, KII.

Revision	Data of Charac	Section(s) Affirst	Duiof Dogovintion of Character
Number	Date of Change	Section(s) Affected	Brief Description of Change
			 Added text in Note 1 regarding Reference Identifier Qualifier, RRN.
			Updated text in Note 1 regarding Reference Identifier Qualifier, CR. Updated SE30 record:
			Updated text of Note 3 regarding record input format.
			Updated SE41 record:
			Updated text of Note 2 with raw data text format example.
			Updated SE50 record:
			•
			 Updated text of Note 3 regarding record input format.
			Updated SE60 record:
			Updated text of Note 1 with raw data text format example for entry type 23.
			Updated SE61 record:
			Updated text of Note 1 with raw data text format example for entry type 06.
			Updated SF30 record:
			Updated text of Note 2 regarding record input format.
17	May 25, 2016	a. Input Records	Updated SE10 record:
			• Removed "Future Use" for MOTs 32, 33, and 34.
16	May 13, 2016	a. Record Layouts	Updated SE10 record:
			Updated description for Port of Unlading to remove the condition making this data element mandatory for filings with PGA data included.

Revision Number	Date of Change	Section(s) Affected	Brief Description of Change
	Oct. 8, 2015	a. Record Layouts	Updated SE10 record: • Updated description text to the following data elements to clarify reference to CATAIR Chapters publication appendices: • Entry Number • Entry Type • Mode of Transportation (MOT) Code • Updated text of Note 1 for clarification and to bring it in line with the Notes for the Input Record Usage Maps • Updated text of Note 1 to indicate that the SE11 Record may be included when the Action Code is "U" (Update) Updated SE11 record: • Updated description text of Originating Warehouse Entry Number to clarify reference to CATAIR Chapters publication appendix. • Updated text of Note 4 regarding the use of Action Code "U" (Update) to update the Location of Goods data element. Updated SE15 record: • Added Note 8 regarding use of Bill Type Indicator. • Corrected description text of Non-AMS indicator to refer to Note "5". Updated SE41 record: • Zone Status corrected to show that it is Mandatory when the SE41 record is provided. • Updated description text for Privileged FTZ Merchandise Filing Date for added clarity. Updated SE61 record: • Updated description text of Control
			<i>Identifier</i> to read "Must always equal SE 6 1".

Revision Number	Date of Change	Section(s) Affected	Brief Description of Change
15	Sept 9, 2015	a. Table of Contents	Removed reference to Legacy Customs-Assigned Number format which expired July 1, 1992 from the following: SE30, Note 3 SE50, Note 3 SF30, Note 2 Updated Appendix A: Now the text directs user to the DIS CATAIR Chapter, Appendix B. Updated Table of Contents:
	Sept 9, 2013	 a. Table of Contents b. Transaction Processing c. Rules for ACE Cargo Release Test d. Input Records Usage Map e. Output Records Usage Map f. Record Layouts g. Appendices 	 Added new records, SE41 & SE61 Added Appendix B Added Appendix C Updated Page Numbers and page hyperlinks Added text regarding Consignee reporting for low value shipments Updated Rules for ACE Cargo Release Test Added modes of transportation Added entry types Added new records SE41 and SE61 to the Input and Output Record Usage Maps Added two new Input Record Usage Maps specific to filing: SE with a D (Cancel) action; and SE with a U (Update) action Updated SE10 record: Added Note 11 Updated Description text for Planned Port of Entry Updated text of Note 1 Updated text of Note 2 added entry types 06 & 52 Updated text of Note 5 added modes 50, 60, 70 Updated SE11 record: Changed data element name of Conveyance Name or FTZ Zone ID

Delivery Indicator • Updated Description text for: o Entry Date Election Code o Elected Entry Date o Conveyance Name or FTZ Zone ID • Updated text of Notes 1, 4, and 5 • Added Note 6 • Added Note 7 Updated SE13 record: • Updated Note 1 o Added new Cancellation Reason Code 12 o Updated text • Updated text • Updated text • Updated SE15 record: • Added text in record description specifying that SE15 record is not	Revision Number	Date of Change	Section(s) Affected	Brief Description of Change
Code of Bill of Lading Number Added Note 4 to: Issuer Code of Bill of Lading Number Bill of Lading Number Added Note 3 to Quantity Added Filler in Positions 68-72 to modify and account for the remove of data element Unit of Measure Updated Note 4 regarding filing of bills of lading in mode 70,Pipeline Updated Note 5 Added Note 7 Updated SE16 record: Added text in record description	Number	Date of Change	Section(s) Affected	 Added new data element Immediate Delivery Indicator Updated Description text for: Entry Date Election Code Elected Entry Date Conveyance Name or FTZ Zone ID Updated text of Notes 1, 4, and 5 Added Note 6 Added Note 7 Updated SE13 record: Updated Note 1 Added new Cancellation Reason Code 12 Updated text Updated text of Note 2 Updated SE15 record: Added text in record description specifying that SE15 record is not used for entry type 06. Updated Description text for Bill Type Indicator specifying the use of Bill Type R for Mode Pipeline Updated Description text for Issuer Code of Bill of Lading Number Added Note 4 to:

Revision Number	Date of Change	Section(s) Affected	Brief Description of Change
	Date of Change	Section(s) Affected	for Split Shipment scenario filing examples • Added text in record description specifying that SE16 record is not used for entry type 06. • Added (inserted) new data element, Unit of Measure • Updated Position details for Conveyance Name • Updated Length and Position details for Filler • Updated text of Note 1
			Updated text of Note 2 In the Language of the second
			 Updated SE17 record: Added text in record description specifying that SE17 record is not used for entry type 06. Updated text for Description of Equipment Number
			Updated SE20 record:
			Updated text of Note 1 providing detail formatting direction for various <i>Reference Identifier</i> <i>Qualifier</i> values
			Added text in Note 1 referring reader to new Appendix B for CBP policy guidance on use of Reference Identifier Qualifier, KII. Updated SE30 record:
			Added text to record description regarding Consignee reporting for low value shipments
			Added (inserted) Note 2 regarding Consignee reporting for low value shipments
			Renamed former Note 2 to now be Note 3.
			Added new conditional record SE41 for use with entry type 06 FTZ.
			Updated SE50 record:
			Added text to record description regarding Consignee reporting for low value shipments

Revision Number	Date of Change	Section(s) Affected	Brief Description of Change
			 Added text to record description regarding maximum use of SE50 within the SE Line Grouping Added (inserted) Note 2 regarding Consignee reporting for low value shipments Renamed former Note 2 to now be Note 3. Updated SE60 record: Removed three data elements Zone Status Privileged FTZ Merchandise Filing Date FTZ Line Quantity *(These elements are now located in the new SE41 record) Updated the Length and Position detail for the Filler Added new conditional record SE61 for use with entry type 06 FTZ. Added Appendix B Added Appendix C Added Appendix C **One Status **One Status
14	Jan 31, 2015	 h. Table of Contents i. Updated rules for ACE Cargo Release Test j. Input Records Usage Map k. Record Layouts 	Added Appendix A Added and updated entry types in SE10 record. Added mode of transportation codes in SE10 record. Added new element and note to SE11 record. Added new element and note to SE15 record. Added new element to SE16 record. Added new element to SE16 record. Added new element to SE60 record.
13	Dec 8, 2014	 a. Input Records Usage Map b. Output Records Usage Map c. Record Layouts 	Updated max use count for Header Level Entity Grouping in input records usage map and output records usage map. Updated Notes 2 and 9 of SE10 record. Updated Note 2 for SE11 record. Updated description for elements in SE13 record. Added Note 3 to SE15 record. Updated description for elements on SE17 record.

Revision	D / ACI		
Number	Date of Change	Section(s) Affected	Brief Description of Change
			Updated Note 1 of SE20 record. Added details about Buyer and Ship To entities in SE30 record. Updated Note 1 of SE30 record. Added details about Buyer and Ship To entities in SE50 record. Updated Note 1 of SE50 record.
12	August 26, 2014	Table of Content Wage Map Transaction Processing Record Layouts	Updated max use count for SF31 record in the Importer Security Filing Input Record Usage map. Updated Notes 5, 9, and 10 of SE10 record. Added new elements to SE11 record. Added Notes 2 and 3 for SE11 record. Added Reference Qualifiers EXP and KII to SE20 record and added text to Note 1. Updated description and Note 1 of SE30 record. Updated description and Note 1 of SE50 record. Updated description, Note 4 and Note 5 of SF10 record. Updated description and Note 2 of SF30 record.
11	April 30, 2014	a. Table of Content	Added listings for ISF Usage map and
		b. Usage Map	SF10, SF20, SF25, SF30, SF31, SF35,
		c. Transaction	SF36 records to the Table of Content.
		Processing	Added Note 1 to Input Usage Map.
		d. Record Layouts	Added Input Usage Map for ISF reporting.
			Updated Transaction Processing detail for Unified Entry/ISF filing.
			Added text to Note 1 of SE20 record clarifying input format of replacement entry number.
			Added text to Note 1 of SE15 record clarifying that Bill Quantity is not reported in the SE15 when the Bill Type Indicator is "I" (In-Bond).
			Added text to Note 1 of SE30 record to provide for BKP (Booking Party).
			Edited descriptive text of SE40 to clarify that this record occurs only once in an SE Line Grouping.
			Added SF10, SF20, SF25, SF30, SF31, SF35, SF36 records.

Revision Number	Date of Change	Section(s) Affected	Brief Description of Change
			Updated Rules for Phase Three of the ACE Cargo Release Test. Updated Note 6 on SE10 record. Added Reference Qualifiers V1 and AMT to SE20 record.
10	Feb 07, 2014	a. Transaction Processingb. Record Layout	Added Truck mode of transportation. Updated Note 5 on SE10 record. Updated Note 2 on SE30 and SE50 records.
9	Nov 15, 2013	a. Record Layouts	Added SE11 record to allow reporting data for certain entry types. Added SE17 record to allow reporting container or equipment data. Added data element to SE60 record to allow reporting zone status.
8	July 24, 2013	a. Record Layouts	Added data element to the SE10 record to allow the reporting of a split shipment release code. Added SE13 record and added qualifiers to the SE20 record to allow the reporting of additional data elements for a correction / cancellation request. Added qualifiers to the SE15 record to allow reporting in-bond number. Added SE16 record to allow reporting of conveyance information for a split bill. Added a message type code to the SE90 record to indicate that a correction / cancellation request has been referred to human review.
7	May 25, 2012	a. Transaction Processingb. Record Layouts	Correction to transaction processing commentary. Modified Note 1 in the SE10 record.
6	March 7, 2012	a. Record Layouts	Modified data element names in the SE40 and SE60 records.
5	February 28, 2012	a. Transaction Processingb. Record Layouts	Added more detail to the transaction processing commentary. Modified SE10 record to remove Bond Holder
4	February 21, 2012	a. Usage Mapb. Record Layouts	Updated the usage map to add a looping structure for the SE15 record. Modified SE10 record to allow for possible future expansion of the Entry Filer Code

Revision Number	Date of Change	Section(s) Affected	Brief Description of Change
			and/or Entry Number; to add action code 'U'; and to rename the Estimated Shipment Value element to Estimated Entry Value. Modified SE15 record to clarify how to report Bill of Lading information.
3	January 18, 2012	a. Transaction Processingb. Usage Mapc. Record Layouts	Correction to transaction processing commentary. Correction to output usage map. Removed FR as a supported entity identifier qualifier.
2	December 16, 2011	a. Table of Contentb. Transaction Processingc. Record Layouts	Added commentary and rules for the Initial Pilot Test Phase. Added Simple / Regular Bill of Lading type in SE15 record. Renamed line level party records.
1	November 14, 2011	a. Table of Contentb. Record Layouts	Initial Draft