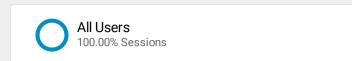
## **№** Web Performance Metrics-CBP.gov

Feb 1, 2022 - Feb 28, 2022

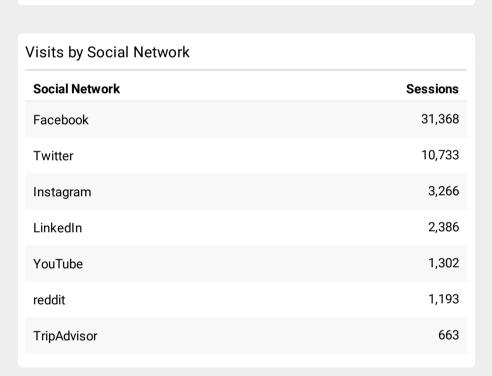


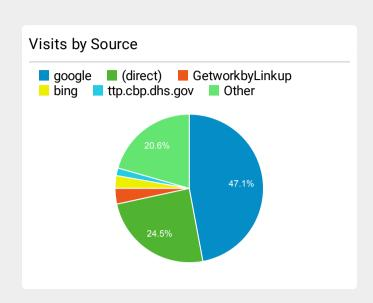
Total Visits	
<b>3,802,805</b> % of Total: 100.00% (3,802,805)	~~~
Pageviews	
<b>7,559,322</b> % of Total: <b>100.00</b> % ( <b>7,559,322</b> )	~~
Avg. Visit Duration	
<b>00:01:39</b> Avg for View: <b>00:01:39</b> ( <b>0.00%</b> )	
Unique Visitors	
<b>2,735,624</b> % of Total: 100.00% (2,735,624)	~~~
Avg. Pages / Visit	
<b>1.99</b> Avg for View: <b>1.99</b> ( <b>0.00%</b> )	
Avg 101 Vew. 1.55 (0.00%)	
Avg. Time on Page	
<b>00:01:39</b> Avg for View: <b>00:01:39</b> ( <b>0.00%</b> )	
Bounce Rate	
<b>5.4.70</b> 0.	

54.73%

Avg for View: 54.73% (0.00%)

Top Pages  Page Title	Pageviews
Global Entry   U.S. Customs and Border Protection	690,756
How to Apply for Global Entry   U.S. Customs and Bo rder Protection	488,417
U.S. Customs and Border Protection   Securing America's Borders	463,993
Global Entry Enrollment Centers   U.S. Customs and Border Protection	245,976
Locate a Port of Entry   U.S. Customs and Border Protection	173,788
Arrival/Departure Forms: I-94 and I-94W   U.S. Custo ms and Border Protection	168,831
Electronic System for Travel Authorization   U.S. Cus toms and Border Protection	168,521
Enrollment on Arrival   U.S. Customs and Border Prot ection	153,319
HRM Talent Network Form	126,941
ACE Portal Modernization   U.S. Customs and Border Protection	104,573







## Pageviews and Pages / Session by Mobile (Inc...Mobile (Including Tablet)PageviewsPages / SessionNo4,575,0322.37Yes2,984,2901.59