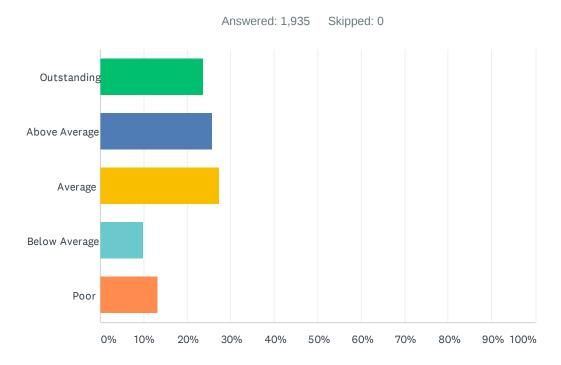
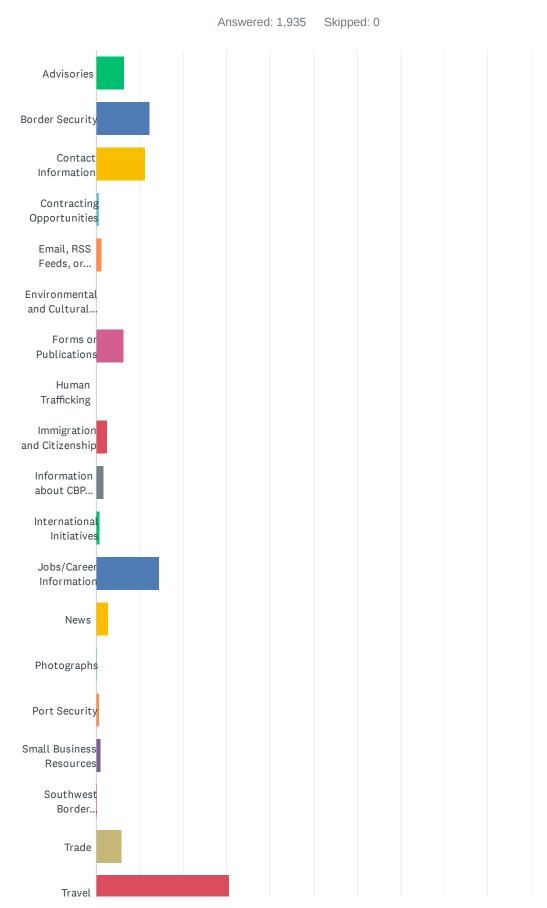
Q1 How would you rate your overall experience today?

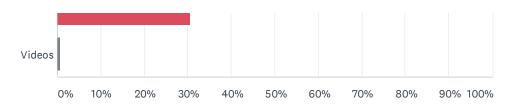


ANSWER CHOICES	RESPONSES	
Outstanding	23.72%	459
Above Average	25.74%	498
Average	27.39%	530
Below Average	9.87%	191
Poor	13.28%	257
TOTAL	1	L,935

Q2 What information were you looking for today?

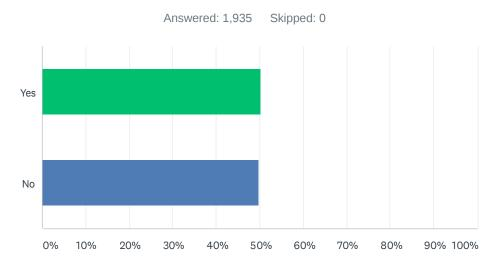


Customer Satisfaction Survey



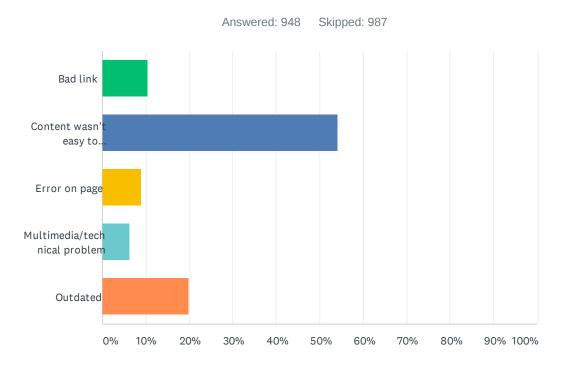
ANSWER CHOICES	RESPONSES	
Advisories	6.56%	127
Border Security	12.35%	239
Contact Information	11.21%	217
Contracting Opportunities	0.57%	11
Email, RSS Feeds, or Subscription Services	1.19%	23
Environmental and Cultural Stewardship	0.10%	2
Forms or Publications	6.36%	123
Human Trafficking	0.10%	2
Immigration and Citizenship	2.48%	48
Information about CBP (leadership, history, etc.)	1.60%	31
International Initiatives	0.78%	15
Jobs/Career Information	14.52%	281
News	2.74%	53
Photographs	0.31%	6
Port Security	0.62%	12
Small Business Resources	1.14%	22
Southwest Border Unaccompanied Alien Children/Family Unit	0.21%	4
Trade	5.94%	115
Travel	30.59%	592
Videos	0.62%	12
TOTAL		1,935

Q3 Were you able to complete the purpose of your visit?



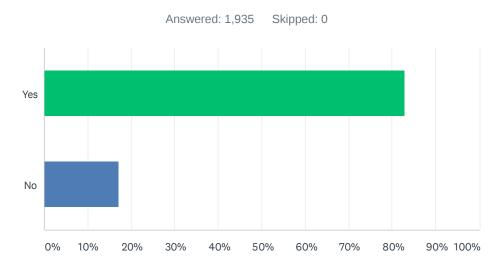
ANSWER CHOICES	RESPONSES	
Yes	50.18%	971
No	49.82%	964
TOTAL		1,935

Q4 If you answered "No" to question 3, please select the option that best describes your difficulty.



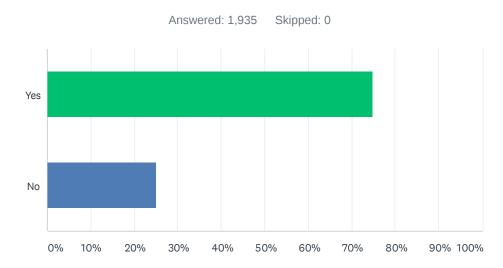
ANSWER CHOICES	RESPONSES	
Bad link	10.55%	100
Content wasn't easy to understand	54.11%	513
Error on page	9.07%	86
Multimedia/technical problem	6.33%	60
Outdated	19.94%	189
TOTAL		948

Q5 Would you still return to this website if you could get this information or service from another source?



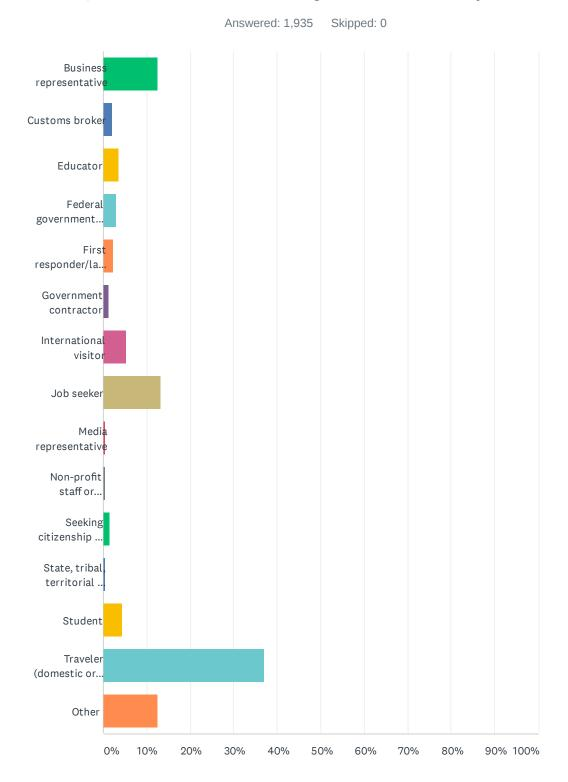
ANSWER CHOICES	RESPONSES	
Yes	82.79%	1,602
No	17.21%	333
TOTAL		1,935

Q6 Will you recommend this website if you could get this information or service from another source?



ANSWER CHOICES	RESPONSES	
Yes	74.88%	1,449
No	25.12%	486
TOTAL		1,935

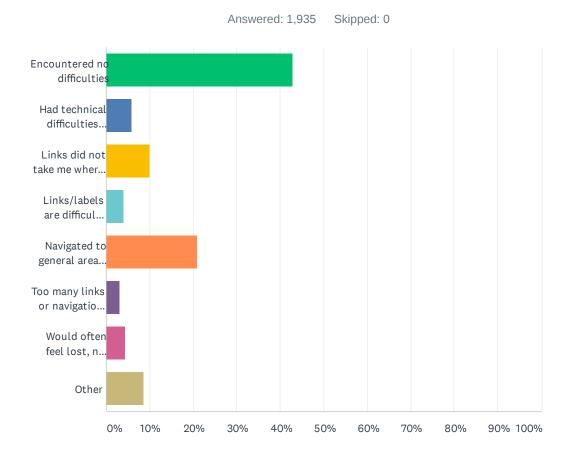
Q7 Which of the following best describes you?



Customer Satisfaction Survey

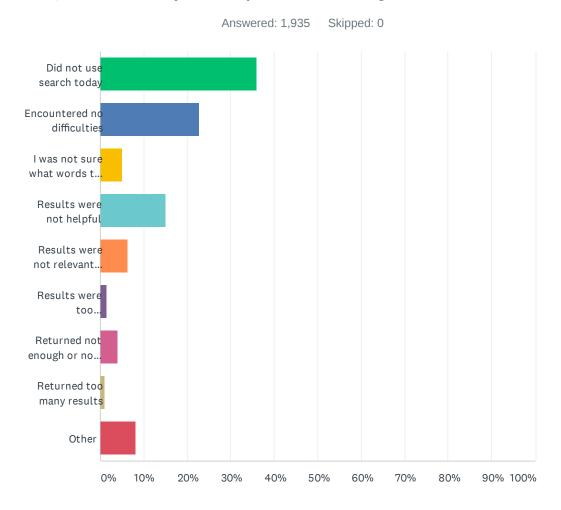
ANSWER CHOICES	RESPONSES	
Business representative	12.61%	244
Customs broker	2.12%	41
Educator	3.51%	68
Federal government employee	2.89%	56
First responder/law enforcement official	2.38%	46
Government contractor	1.34%	26
International visitor	5.27%	102
Job seeker	13.18%	255
Media representative	0.41%	8
Non-profit staff or volunteer	0.52%	10
Seeking citizenship or immigration information	1.40%	27
State, tribal, territorial or local government representative	0.36%	7
Student	4.39%	85
Traveler (domestic or international)	37.00%	716
Other	12.61%	244
TOTAL		1,935

Q8 Please describe your experience finding your way around today.



ANSWER CHOICES	RESPONSES	
Encountered no difficulties	42.89%	830
Had technical difficulties (e.g. error messages, broken links)	5.84%	113
Links did not take me where I expected	10.03%	194
Links/labels are difficult to understand, they are not intuitive	4.03%	78
Navigated to general area but couldn't find the specific content needed	20.98%	406
Too many links or navigational choices	3.15%	61
Would often feel lost, not know where I was	4.44%	86
Other	8.63%	167
TOTAL		1,935

Q9 How was your experience using our site search?



ANSWER CHOICES	RESPONSES	
Did not use search today	36.07%	698
Encountered no difficulties	22.89%	443
I was not sure what words to use in my search	5.12%	99
Results were not helpful	15.04%	291
Results were not relevant to my search terms or needs	6.30%	122
Results were too similar/redundant	1.55%	30
Returned not enough or no results	3.93%	76
Returned too many results	1.03%	20
Other	8.06%	156
TOTAL		1,935